Sentiment towards Asia HY weighed down last year, but macro headwinds could become more manageable

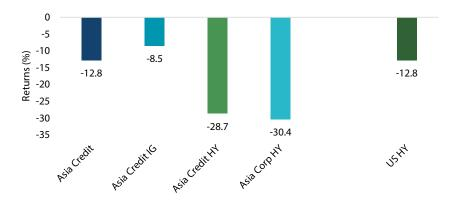
By the Asian Fixed Income team

12 August 2022

Market review of the past year

For the 12-month period through June 2022 Asian credits retreated 12.8% in total return as credit spreads widened and US Treasury (UST) yields surged. During the same period, Asia corporate high yield (HY) retreated 30.4% as credit spreads widened by about 291 bps. A combination of global market volatility and Asia-specific developments prompted weakness in Asian credits at the start of the period. The spread of the COVID-19 Delta variant across the world, alongside supply chain disruptions and rapidly rising inflation, gave rise to concerns over the resilience of the global economic recovery, weighing on risk sentiment.

Chart 1: Asia credit performance (July 2021 to June 2022)



Source: Nikko AM, Bloomberg, based on JPMorgan Asia Credit Index – JACI and Bloomberg US Corporate High Yield Index, as at 30 June 2022.

Regionally, the Chinese real estate sector, particularly the HY segment, was deeply affected by the Chinese government's ongoing property tightening measures. In addition, persistent negative headlines and liquidity pressure facing a few weak companies broadly impacted the rest of the sector. China HY bonds contributed the most to the sharp decline in Asia HY performance. Concerns surrounding the potential default of one of China's largest real estate conglomerates, China Evergrande Group (Evergrande) came into focus in August 2021. Negative developments intensified in September 2021, culminating in multiple-notch rating downgrades by all three major rating agencies, and Evergrande missed coupon payments on certain US dollar (USD) bonds. Negative headlines about liquidity stress and rating downgrades spread to other Chinese property companies. Towards the end of 2021, the People's Bank of China (PBOC) unexpectedly cut the Required Reserve Ratio (RRR), showing a shift in the government's policy priority towards ensuring growth stability in 2022. That said, overall risk sentiment remained subdued as investors weighed the potential negative impact on global mobility and growth recovery following the rapid spread of the COVID-19 Omicron variant.

Asia credits experienced extreme volatility in the latter half of the period. Volatility in US rates prompted spreads to widen at the start of 2022. Asian HY experienced a sharp fall as sentiment on the Chinese property sector worsened. Increasing concerns of potential contagion risk to other parts of the Chinese economy weighed on China credits overall. Subsequently, the PBOC stepped up monetary stimulus and authorities declared more supportive measures

Reference to individual stocks is purely for illustrative purpose and does not constitute a recommendation to buy, sell or hold any securities or to be relied upon as financial advice in any way.



for the property sector. In particular, news suggesting that the Chinese government was drafting nationwide rules to make it easier for developers to access pre-sale funds held in escrow accounts prompted a narrowing in credit spreads, particularly within China HY.

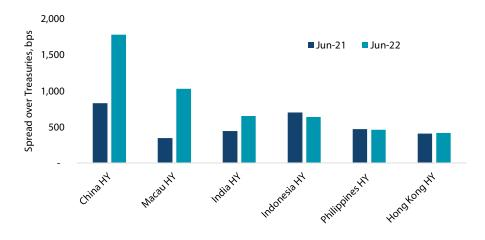
Chart 2: Asia corporate HY - yield



Source: Bloomberg, JP Morgan (based on JPMorgan Asia Credit Index – JACI High Yield – Corporate Index), as at 22 July 2022.

Rising geopolitical tensions between Russia and Ukraine triggered a sell-off in risk assets in mid-February 2022. As market uncertainty rose, risk assets sold off further and crude oil prices surged. Meanwhile, the Chinese government declared more supportive measures for the property sector. However, weak market sentiment prompted investors to focus on negative idiosyncratic news, particularly those regarding identified Chinese property issuers. Concerns of a further increase in inflationary pressures came into focus shortly after, pushing spreads even higher. Incremental lockdowns in key Chinese cities, news of possible delisting of some Chinese companies from US equities markets and idiosyncratic headlines within the Chinese property sector further weighed on already fragile market sentiment. Sentiment dramatically reversed after Chinese Vice Premier Liu He vowed to roll out policies to support the economy and capital markets, and amid reports that Chinese authorities are studying a plan for a sizable new stability fund to backstop troubled financial firms.

Chart 3: Asia HY credit spreads by country



Source: JP Morgan, as at 30 June 2022.

Market sentiment weakened again following a string of negative macro news including CPI numbers that reflected accelerating inflationary pressures globally and more hawkish Fedspeak. In China, authorities continued to struggle to contain the country's worst COVID-19 outbreak in two years. In response to the State Council's call, **the PBOC announced a 25 bps cut in select banks' RRR**. Subsequently, concerns about rapidly tightening global financial

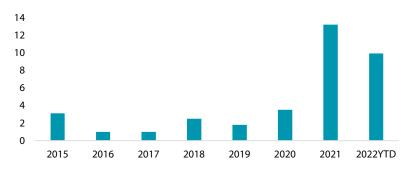


conditions as major central banks embarked on a near synchronised and aggressive monetary policy tightening cycle prompted further widening in credit spreads.

Fears of China's growth slowdown was reinforced by April 2022 activity data which came out weaker than the already low expectations. Chinese policymakers acted to support the property sector, with **the PBOC reducing the 5-year Loan Prime Rate (LPR) and lowering the minimum mortgage rates for first-time homebuyers**. Towards the end of the period, Asian credit spreads—dragged largely by Chinese HY credits—continued to rise on the back of idiosyncratic developments and an acceleration in outflows from emerging market (EM) bond funds. Moody's placing Fosun under review for a downgrade also pressured industrial and consumer names amid repositioning by investors eyeing risks from higher rates and recession.

Credit defaults in the Asia HY space was at its highest in 2021 (dominated by the largest default coming from Evergrande) and are expected to remain high in 2022. Based on JP Morgan data, 2021 saw about USD 49 billion in defaults, or a 13.2% default rate, while H1 2022 saw about USD 35 billion in defaults, or a 10% default rate year-to-date.

Chart 4: Asia HY default rate, %



Source: JP Morgan, as at 30 June 2022.

The UST yield curve also shifted higher over the year in review. Although the Asia HY market is relatively lower in duration, the rise by UST yields across the curve still contributed to negative returns during the period. The UST yield curve bear-flattened in the year, with yields climbing across the curve on concerns about inflation and central bank tightening. Overall, 2-year and 10-year UST yields ended the period at 2.96% and 3.02%, respectively, about 271 basis points (bps) and 155 bps higher compared to end-June 2021. UST yields saw a momentous rise, primarily led by increasing expectations of a more aggressive Federal Reserve (Fed) tightening cycle, on worries that inflation would be stickier than first thought. Data reflecting persistent inflation pressure and Federal Open Market Committee (FOMC) statements which suggested that the Fed's balance sheet runoff could begin in 2022—close on the heels of its first interest rate hike—triggered a significant jump in UST yields.

Developments on the Russian-Ukraine border took centre stage in February 2022. Russia's invasion of Ukraine prompted flight to safety. However, the drop in yields turned out to be short lived, with yields bouncing back as the market refocused on US inflation. The Fed delivered a well-telegraphed 25 bps rate hike in March, followed with a more aggressive 50 bps rate hike in May. The Fed then hiked by 75 bps hike in mid-June, its largest tightening move since 1994, as high inflation persisted.

Asia corporate HY market: Changes during the last year

With the stress in the China HY market last year, during which real estate issuers had limited access to the offshore market, we saw the Asia high yield space's profile evolve. Market size, based on the outstanding bonds in the JPMorgan Asia Corporate High Yield Index, has significantly declined in the last year. It declined from USD 262 billion market value as of end-June 2021 to USD 145 billion as of end-June 2022. Market face value also dropped from USD 264 billion to USD 187 billion in the same period, a 29% decline year-on-year. Aside from limited new issues, several issuers were removed from the Asia HY index due to defaults. With the exit of these default issuers from the index, the market's average credit rating moved from B+ to BB-.

Reference to individual stocks is purely for illustrative purpose and does not constitute a recommendation to buy, sell or hold any securities or to be relied upon as financial advice in any way.



Table 1: JP Morgan Asia Credit Index (JACI) - High Yield - Corporates - Market Profile

	June 2021	June 2022
Market value	USD 264 billion	USD 145 billion
Effective duration	3.01 years	3.14 years
Yield-to-maturity	7.13 %	11.80 %
Spread over Treasury	583 bps	874 bps
Number of issues	522	354
Number of issuers	222	176
Average Rating	B+	BB-

Source: JP Morgan, as at 30 June 2022.

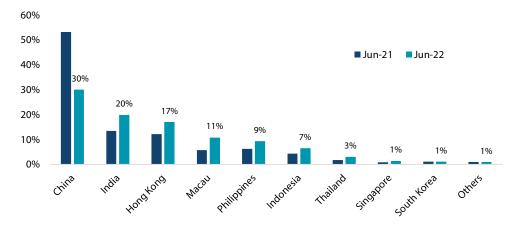
Chart 5: Asia Corporate HY - market size



Source: JP Morgan, 30 June 2022.

In terms of country profile, China HY's weight in the market has declined to 30% as of end-June 2022 from 53% a year ago. China property HY, which was the biggest sector in the market at 41%, declined to just 15%. China's reduced weight led to higher allocations for other markets, especially India, which saw its weight increased from 14% to 20%. Similarly, the overall real estate sector allocation has declined from 48% to 25%, just a little above the 22% allocation to the financial sector. In some ways developments over the past year has led to a reduced concentration risk for the overall Asia high yield market.

Chart 6: Asia corporate HY – market weight by country



Source: JP Morgan, Nikko AM, as at 30 June 2022.



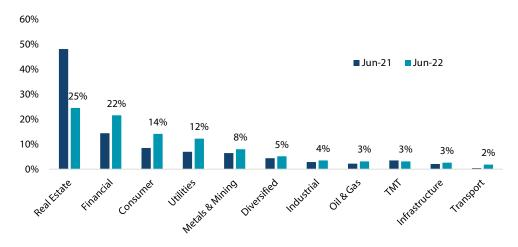


Chart 7: Asia corporate HY – market weight by sector

Source: JP Morgan, Nikko AM, as at 30 June 2022.

Market outlook

Asia HY credit had a tough start to 2022, succumbing to heavy selling pressure, particularly in the second quarter. Apart from geopolitical tensions, tighter financial conditions (as central banks globally tightened monetary policy aggressively and in sync to control inflation) and rising recession risk in major developed economies, sentiment toward Asia HY has been heavily weighed down by sustained stress in China's property sector. Going forward, we believe the pace of correction will moderate.

Thus far, defaults in Asia HY credit have been constrained to the China property sector and credit events outside the sector have remained relatively under control (please refer to our <u>recorded presentation</u> for a detailed outlook of the China property sector). Although the USD credit market seems to have shut down due to market volatility, Asian corporates have been able to obtain funding from onshore bond markets and/or via bank loans.

In addition, macro headwinds—the below factors in particular—that contributed to the spread widening this year have become more manageable.

- **UST yield and USD strength**: The poor performance of EM risk assets YTD has, in large part, been driven by the combination of high risk-free yields and USD strength. Currently, UST yields have plateaued and USD strength has abated, giving EM a well-deserved breather. This backdrop bodes well for Asia as it generally outperforms its global EM peers as a result of stronger macro fundamentals and timely monetary policies.
- **Fund outflow**: As UST yields moderate, fund outflows could also have peaked. This, together with limited new issuances, is providing a constructive technical backdrop for non-China HY.

All told, we are cognizant that some downside risks remain. In addition to the deceleration of developed economies, China's COVID-19 strategy would be a key risk to watch going forward. While the recent easing of lockdowns and mobility restrictions in China has provided some boost to its economic activities, the country's persistence on its zero-COVID strategy means the recovery momentum remains vulnerable to renewed outbreaks.



Important information: This document is prepared by Nikko Asset Management Co., Ltd. and/or its affiliates (**Nikko AM**) and is for distribution only under such circumstances as may be permitted by applicable laws. This document does not constitute personal investment advice or a personal recommendation and it does not consider in any way the objectives, financial situation or needs of any recipients. All recipients are recommended to consult with their independent tax, financial and legal advisers prior to any investment.

This document is for information purposes only and is not intended to be an offer, or a solicitation of an offer, to buy or sell any investments or participate in any trading strategy. Moreover, the information in this document will not affect Nikko AM's investment strategy in any way. The information and opinions in this document have been derived from or reached from sources believed in good faith to be reliable but have not been independently verified. Nikko AM makes no guarantee, representation or warranty, express or implied, and accepts no responsibility or liability for the accuracy or completeness of this document. No reliance should be placed on any assumptions, forecasts, projections, estimates or prospects contained within this document. This document should not be regarded by recipients as a substitute for the exercise of their own judgment. Opinions stated in this document may change without notice.

In any investment, past performance is neither an indication nor guarantee of future performance and a loss of capital may occur. Estimates of future performance are based on assumptions that may not be realised. Investors should be able to withstand the loss of any principal investment. The mention of individual securities, sectors, regions or countries within this document does not imply a recommendation to buy or sell.

Nikko AM accepts no liability whatsoever for any loss or damage of any kind arising out of the use of all or any part of this document, provided that nothing herein excludes or restricts any liability of Nikko AM under applicable regulatory rules or requirements.

All information contained in this document is solely for the attention and use of the intended recipients. Any use beyond that intended by Nikko AM is strictly prohibited.

Japan: The information contained in this document pertaining specifically to the investment products is not directed at persons in Japan nor is it intended for distribution to persons in Japan. Registration Number: Director of the Kanto Local Finance Bureau (Financial Instruments firms) No. 368 Member Associations: The Investment Trusts Association, Japan/Japan Investment Advisers Association.

United Kingdom and rest of Europe: This document is communicated by Nikko Asset Management Europe Ltd, which is authorised and regulated in the United Kingdom by the Financial Conduct Authority (the FCA) (FRN 122084). This document constitutes a financial promotion for the purposes of the Financial Services and Markets Act 2000 (as amended) (FSMA) and the rules of the FCA in the United Kingdom, and is directed at professional clients as defined in the FCA Handbook of Rules and Guidance.

United States: This document may not be duplicated, quoted, discussed or otherwise shared without prior consent. Any offering or distribution of a Fund in the United States may only be conducted via a licensed and registered broker-dealer or a duly qualified entity. Nikko Asset Management Americas, Inc. is a United States Registered Investment Adviser.

Singapore: This document is for information to institutional investors as defined in the Securities and Futures Act (Chapter 289), and intermediaries only. Nikko Asset Management Asia Limited (Co. Reg. No. 198202562H) is regulated by the Monetary Authority of Singapore.

Hong Kong: This document is for information to professional investors as defined in the Securities and Futures Ordinance, and intermediaries only. The contents of this document have not been reviewed by the Securities and Futures Commission or any regulatory authority in Hong Kong. Nikko Asset Management Hong Kong Limited is a licensed corporation in Hong Kong.

New Zealand: This document is issued in New Zealand by Nikko Asset Management New Zealand Limited (Company No. 606057, FSP22562). It is for the use of wholesale clients, researchers, licensed financial advisers and their authorised representatives only.

Kingdom of Bahrain: The document has not been approved by the Central Bank of Bahrain which takes no responsibility for its contents. No offer to the public to purchase the Strategy will be made in the Kingdom of Bahrain and this document is intended to be read by the addressee only and must not be passed to, issued to, or shown to the public generally.

Kuwait: This document is not for general circulation to the public in Kuwait. The Strategy has not been licensed for offering in Kuwait by the Kuwaiti Capital Markets Authority or any other relevant Kuwaiti government agency. The offering of the Strategy in Kuwait on the basis a private placement or public offering is, therefore, restricted in accordance with Decree Law No. 7 of 2010 and the bylaws thereto (as amended). No private or public offering of the Strategy is being made in Kuwait, and no agreement relating to the sale of the Strategy will be concluded in Kuwait. No marketing or solicitation or inducement activities are being used to offer or market the Strategy in Kuwait.

Kingdom of Saudi Arabia: This document is communicated by Nikko Asset Management Europe Ltd (Nikko AME), which is authorised and regulated by the Financial Services and Markets Act 2000 (as amended) (FSMA) and the rules of the Financial Conduct Authority (the FCA) in the United Kingdom (the FCA Rules). This document should not be reproduced, redistributed, or sent directly or indirectly to any other party or published in full or in part for any purpose whatsoever without a prior written permission from Nikko AME.

This document does not constitute investment advice or a personal recommendation and does not consider in any way the suitability or appropriateness of the subject matter for the individual circumstances of any recipient. In providing a person with this document, Nikko AME is not treating that person as a client for the purposes of the FCA Rules other than those relating to financial promotion and that person will not therefore benefit from any protections that would be available to such clients.

Nikko AME and its associates and/or its or their officers, directors or employees may have or have had positions or material interests, may at any time make purchases and/or sales as principal or agent, may provide or have provided corporate finance services to issuers or may provide or have provided significant advice or investment services in any investments referred to in this document or in related investments. Relevant confidential information, if any, known within any company in the Nikko AM group or Sumitomo Mitsui Trust Holdings group and not available to Nikko AME because of regulations or internal procedure is not reflected in this document. The investments mentioned in this document may not be eligible for sale in some states or countries, and they may not be suitable for all types of investors.

Oman: The information contained in this document nether constitutes a public offer of securities in the Sultanate of Oman as contemplated by the Commercial companies law of Oman (Royal decree 4/74) or the Capital Markets Law of Oman (Royal Decree80/98, nor does it constitute an offer to sell, or the solicitation of any offer to buy non-Omani securities in the Sultanate of Oman as contemplated by Article 139 of the Executive Regulations to the Capital Market law (issued by Decision No. 1/2009). This document is not intended to lead to the conclusion of any contract of whatsoever nature within the territory of the Sultanate of Oman.

Qatar (excluding QFC): The Strategies are only being offered to a limited number of investors who are willing and able to conduct an independent investigation of the risks involved in an investment in such Strategies. The document does not constitute an offer to the public and should not be reproduced, redistributed, or sent directly or indirectly to any other party or published in full or in part for any purpose whatsoever without a prior written permission from Nikko Asset Management Europe Ltd (Nikko AME). No transaction will be concluded in your jurisdiction and any inquiries regarding the Strategies should be made to Nikko AME.



United Arab Emirates (excluding DIFC): This document and the information contained herein, do not constitute, and is not intended to constitute, a public offer of securities in the United Arab Emirates and accordingly should not be construed as such. The Strategy is only being offered to a limited number of investors in the UAE who are (a) willing and able to conduct an independent investigation of the risks involved in an investment in such Strategy, and (b) upon their specific request.

The Strategy has not been approved by or licensed or registered with the UAE Central Bank, the Securities and Commodities Authority or any other relevant licensing authorities or governmental agencies in the UAE. This document is for the use of the named addressee only and should not be given or shown to any other person (other than employees, agents or consultants in connection with the addressee's consideration thereof).

No transaction will be concluded in the UAE and any inquiries regarding the Strategy should be made to Nikko Asset Management Europe Ltd.

Republic of Korea: This document is being provided for general information purposes only, and shall not, and under no circumstances is, to be construed as, an offering of financial investment products or services. Nikko AM is not making any representation with respect to the eligibility of any person to acquire any financial investment product or service. The offering and sale of any financial investment product is subject to the applicable regulations of the Republic of Korea. Any interests in a fund or collective investment scheme shall be sold after such fund is registered under the private placement registration regime in accordance with the applicable regulations of the Republic of Korea, and the offering of such registered fund shall be conducted only through a locally licensed distributor.