Yu-Ming Wang, Global Head of Investment and Chief Investment Officer, International

# nikko am Nikko Asset Management

# HAS CHINA OUTGROWN THE EM UMBRELLA?

## Emerging markets: an outdated definition?

Since the term emerging markets (EM) was coined over three decades ago, almost all the underlying facts about EM as an asset class have changed. Historically, macro views tended to dominate EM investing more than for developed markets (DM) for a variety of reasons: 1) Emerging countries experienced a greater degree of political and economic instability, 2) they were more dependent on global trade and US monetary policies in the USD reserve system, 3) trade blocs were more isolated with higher barriers to entry<sup>1</sup>, and 4) EM companies were generally younger with shorter operating histories.

However, globalisation and the transfer of technology have elevated many EM companies to world class leadership, with accounting and operational standards aligned to their DM peers. Access to capital has also become globalised, as these companies are traded on both domestic and overseas bourses, and the technology, infrastructure, and governance supporting their capital markets has had to keep up with the companies they service.

Along with globalisation, consumer growth has shifted the balance of economic power. For example, in 1997, DM accounted for 55% of global GDP to EM's 45%<sup>2</sup>. In 2017, that ratio was about 41:59<sup>3</sup>. In five years' time, the IMF projects that EM will account for 2/3rds of global GDP. How do you justify calling the lion's share of the global economy an emerging asset class?

Currently, EM countries are as influenced by events in China as much, if not more, as by those in the US. Thus, to successfully invest in EM, making the right call on China is as important as making the right call on the US.

### The growing impact of China

The current reality is that China is the largest trading partner to almost all Asian nations<sup>4</sup>. China influences the East Asian EM bloc via direct trade, the IndoChina and Western Asian bloc via the Belt and Road Initiative, and the resource-producing EM blocs via its insatiable demand for basic commodities. China positions its export policy to focus on EMs because of the similarities between China and EM countries' consumption needs and their common inclination for desirable price points.

This EM focus for China's exports is well-illustrated by Xiaomi founder Lei Jun, who has named his corporate strategy the "encircling strategy"<sup>5</sup>: first take over the countryside, to prepare for the final assault on the cities. Xiaomi, Huawei, and a number of state owned champions' biggest export markets are currently India and Russia, then Latam, as they have set their sights on further global expansion.

Ultimately, we expect EM economies to show a higher correlation with China than the US. This coupling effect may eventually show up in equity returns, too<sup>6</sup>.

### The question of a separate allocation

In the late eighties, debate centred on whether EM should be treated as an integral part of a global mandate or a separate dedicated allocation. The debate touches on the question of index weight being a backward looking or forward looking representation of the EM asset class' economic value creation. We believe the following set of questions were useful guides to such debate:

(1) Will emerging markets generate a sufficiently large economic growth premium?

<sup>&</sup>lt;sup>1</sup> The global trade-to-GDP ratio rose from roughly 25% in the 1960s to 60% in 2015, according to the World Bank's World Development Indicators database. <u>https://www.weforum.org/agenda/2015/06/has-global-trade-peaked/</u>

<sup>&</sup>lt;sup>2</sup> International Monetary Fund. *World Economic Outlook*. October 1997.

<sup>&</sup>lt;sup>3</sup> International Monetary Fund. *World Economic Outlook*. April 2018.

<sup>&</sup>lt;sup>4</sup> Yu-Ming Wang. The Real Trade War. March 2017. <u>http://en.nikkoam.com/articles/2017/03/the-real-trade-war</u>

<sup>&</sup>lt;sup>5</sup> This strategy was credited to Mao Zedong who seized political power in China by encircling cities via their surrounding rural areas, then capturing them. <u>http://www.chinadaily.com.cn/china/2007-07/10/content\_6142547.htm</u>

<sup>&</sup>lt;sup>6</sup> International Monetary Fund. Reserve Currency Blocs: A Changing International Monetary System? January 2018.

- (2) Will the asset class become large enough to justify a dedicated allocation?
- (3) Will economic growth support an equity return premium?
- (4) Are the skills required to manage EM equities different from those used to manage DM equities?
- (5) Is the correlation to DM low enough to justify a separate allocation to EM for diversification reasons?

Over the last three decades, the answers to all those questions have turned out to be a resounding "Yes", and an overweight allocation to EM has proven to be the winner in risk/return<sup>7</sup>. That said, success has brought new challenges. Today, the EM economic growth premium is widely acknowledged, and EM market capitalisation continues to rise. But what happens when the bloc of economies that we call EM no longer appear homogeneous?

We think multipolarity (to borrow the latest buzzword in geopolitics these days) may be a better way of looking at global investing than DM versus EM. There are EM markets such as Korea and Taiwan which are closely linked to global trade, and then there are those that are linked to commodities and natural resources. And then there is China, the elephant in the room.

In a hypothetical full inclusion scenario in which China would account for over 30% of the EM index, we would further argue that China deserves its own dedicated allocation. We consider the set of questions above to be as relevant today for the treatment of China as they were for the debate of EM long ago. We think that a forward looking allocation to China will serve investors well into the future, as we believe the answers to the first three questions on China are all positive, and offer our perspectives on questions #4 and #5 as follows:

# Question #4: China's high information intensity

The China A-share market behaves very differently from the more mature markets of Hong Kong and other developed economies. The A-share market is dominated by retail investors, and the stock listings are predominantly small and mid-cap companies, as the charts below show. One conclusion to be drawn from the behaviour of an average investor in the A-share market is their high turnover rate and short investment horizon. This phenomenon, which had been observed in other Asian countries during their earlier developmental years, presents an opportunity of "time arbitrage" for investors with discipline and a longer time horizon. We believe a fundamental research-driven approach with a long-term horizon is best suited for China's high information intensity market.

The value proposition of investing in emerging enterprises, which are well entrenched in serving China's billion consumers and quickly gaining technological edge, is further explored in our recent paper "China's Move from Factory of the World to Silicon Valley of the East".

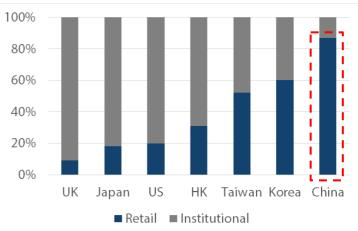
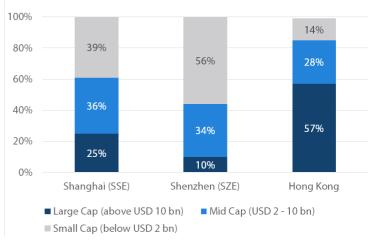
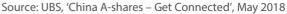


Chart 1: Investor mix of China versus DM

Source: JPX, HKEX, LSE, KRX, TWSE, SSE Statistics. Note: Data as of 2013 for Korea, 2014 for the UK, and 2016 for the rest. Transaction volume basis except for the US (ownership basis).

### Chart 2: Market trading value by market cap





<sup>7</sup> MSCI. Built to Last: Two Decades of Wisdom on Emerging Markets Allocations. October 2012.

# nikko am

# Question #5: Correlation benefits from the A-share market

The onshore market in China is large and can be quite volatile, but it also moves to its own rhythm, thus exhibiting lower correlation to other markets. For an asset allocator, the proposition of higher return and lower correlation is a necessary ingredient for maximizing the diversification benefit from an emerging asset class to expand on its portfolio's efficient frontier. China's volatility and correlation to other markets are detailed in the tables below. The question of managing a China allocation as a separate dedicated mandate or an integral part of a global mandate is subjective, and dependent on the asset owner's particular circumstances. At this early juncture of A-shares' inception into global indices, the key question of how, and how much, to allocate to China should be an active decision not to be delegated to index makers. Considering the unique profile of the market and how much China influences the global economy, a decision about China could be the most important call an investor can make at this time.

Parts of this text was presented in a speech at the Pension Bridge Annual Conference in San Francisco on April 11, 2018.

### Chart 3: Volatility by market

Market	Volatility				
China	27.4%				
Developed Market	16.9%				
Emerging Market	20.5%				
USA	19.4%				
Japan	22.5%				
Hong Kong	23.2%				
India	23.0%				
Indonesia	21.7%				
Brazil	28.6%				
Thailand	22.7%				

Source: Bloomberg, Nikko AM, April 2018

### Chart 4: Correlation by market

	China	DM	EM	USA	Japan	Hong Kong	India	Indon- esia	Brazil	Thai- land
China	1.00									
DM	0.17	1.00								
EM	0.35	0.71	1.00							
USA	0.09	0.90	0.47	1.00						
Japan	0.23	0.40	0.56	0.16	1.00					
Hong Kong	0.44	0.45	0.79	0.25	0.56	1.00				
India	0.21	0.39	0.60	0.25	0.34	0.53	1.00			
Indonesia	0.22	0.31	0.60	0.15	0.41	0.53	0.44	1.00		
Brazil	0.17	0.64	0.59	0.61	0.20	0.33	0.28	0.24	1.00	
Thailand	0.21	0.36	0.56	0.22	0.35	0.50	0.40	0.46	0.27	1.00

Source: Bloomberg, Nikko AM, April 2018

### Looking to the future

Investors everywhere are learning to deal with China. It is big, it is affecting all aspects of global markets, but it does not operate according to conventional rules and wisdom developed in a unipolar world under US leadership. China's rapid rise from an emerging market to a developed world power has been difficult to navigate for all investors. From where we sit, our investment teams have always considered the rise of Asia and China our base case.

## nikko am

#### **Important Information**

This document is prepared by Nikko Asset Management Co., Ltd. and/or its affiliates (**Nikko AM**) and is for distribution only under such circumstances as may be permitted by applicable laws. This document does not constitute investment advice or a personal recommendation and it does not consider in any way the suitability or appropriateness of the subject matter for the individual circumstances of any recipient.

This document is for information purposes only and is not intended to be an offer, or a solicitation of an offer, to buy or sell any investments or participate in any trading strategy. Moreover, the information in this material will not affect Nikko AM's investment strategy in any way. The information and opinions in this document have been derived from or reached from sources believed in good faith to be reliable but have not been independently verified. Nikko AM makes no guarantee, representation or warranty, express or implied, and accepts no responsibility or liability for the accuracy or completeness of this document. No reliance should be placed on any assumptions, forecasts, projections, estimates or prospects contained within this document. This document should not be regarded by recipients as a substitute for the exercise of their own judgment. Opinions stated in this document may change without notice.

In any investment, past performance is neither an indication nor guarantee of future performance and a loss of capital may occur. Estimates of future performance are based on assumptions that may not be realised. Investors should be able to withstand the loss of any principal investment. The mention of individual stocks, sectors, regions or countries within this document does not imply a recommendation to buy or sell.

Nikko AM accepts no liability whatsoever for any loss or damage of any kind arising out of the use of all or any part of this document, provided that nothing herein excludes or restricts any liability of Nikko AM under applicable regulatory rules or requirements.

All information contained in this document is solely for the attention and use of the intended recipients. Any use beyond that intended by Nikko AM is strictly prohibited.

**Japan**: The information contained in this document pertaining specifically to the investment products is not directed at persons in Japan nor is it intended for distribution to persons in Japan. Registration Number: Director of the Kanto Local Finance Bureau (Financial Instruments firms) No. 368 Member Associations: The Investment Trusts Association, Japan/Japan Investment Advisers Association/Japan Securities Dealers Association.

**United Kingdom and rest of Europe**: This document constitutes a financial promotion for the purposes of the Financial Services and Markets Act 2000 (as amended) (FSMA) and the rules of the Financial Conduct Authority (the FCA) in the United Kingdom (the FCA Rules).

This document is communicated by Nikko Asset Management Europe Ltd, which is authorised and regulated in the United Kingdom by the FCA (122084). It is directed only at (a) investment professionals falling within article 19 of the Financial Services and Markets Act 2000 (Financial Promotions) Order 2005, (as amended) (the Order) (b) certain high net worth entities within the meaning of article 49 of the Order and (c) persons to whom this document may otherwise lawfully be communicated (all such persons being referred to as relevant persons) and is only available to such persons and any investment activity to which it relates will only be engaged in with such persons.

**United States**: This document is for information purposes only and is not intended to be an offer, or a solicitation of an offer, to buy or sell any investments. This document should not be regarded as investment advice. This document may not be duplicated, quoted, discussed or otherwise shared without prior consent. Any offering or distribution of a Fund in the United States may only be conducted via a licensed and registered broker-dealer or a duly qualified entity.

**Singapore:** This document is for information only with no consideration given to the specific investment objective, financial situation and particular needs of any specific person. You should seek advice from a financial adviser before making any investment. In the event that you choose not to do so, you should consider whether the investment selected is suitable for you

**Hong Kong**: This document is for information only with no consideration given to the specific investment objective, financial situation and particular needs of any specific person. You should seek advice from a financial adviser before making any investment. In the event that you choose not to do so, you should consider whether the investment selected is suitable for you. The contents of this document have not been reviewed by the Securities and Futures Commission or any regulatory authority in Hong Kong. Nikko Asset Management Hong Kong Limited is a licensed corporation in Hong Kong.

**Australia**: Nikko AM Limited ABN 99 003 376 252 (**Nikko AM Australia**) is responsible for the distribution of this information in Australia. **Nikko AM Australia** holds Australian Financial Services Licence No. 237563 and is part of the Nikko AM Group. This material and any offer to provide financial services are for information purposes only. This material does not take into account the objectives, financial situation or needs of any individual and is not intended to constitute personal advice, nor can it be relied upon as such. This material is intended for, and can only be provided and made available to, persons who are regarded as Wholesale Clients for the purposes of section 761G of the Corporations Act 2001 (Cth) and must not be made available or passed on to persons who are regarded as Retail Clients for the purposes of this Act. If you are in any doubt about any of the contents, you should obtain independent professional advice

**New Zealand:** Nikko Asset Management New Zealand Limited (Company No. 606057, FSP22562) is the licensed Investment Manager of Nikko AM NZ Investment Scheme and the Nikko AM NZ Wholesale Investment Scheme.

This material is for the use of researchers, financial advisers and wholesale investors (in accordance with Schedule 1, Clause 3 of the Financial Markets Conduct Act 2013 in New Zealand). This material has been prepared without taking into account a potential investor's objectives, financial situation or needs and is not intended to constitute personal financial advice, and must not be relied on as such. Recipients of this material, who are not wholesale investors, or the named client, or their duly appointed agent, should consult an Authorised Financial Adviser and the relevant Product Disclosure Statement or Fund Fact Sheet (available on our website www.nikkoam.co.nz).

**Kingdom of Bahrain:** The document has not been approved by the Central Bank of Bahrain which takes no responsibility for its contents. No offer to the public to purchase the Strategy will be made in the Kingdom of Bahrain and this document is intended to be read by the addressee only and must not be passed to, issued to, or shown to the public generally.

## nikko am

**Kuwait:** This document is not for general circulation to the public in Kuwait. The Strategy has not been licensed for offering in Kuwait by the Kuwaiti Capital Markets Authority or any other relevant Kuwaiti government agency. The offering of the Strategy in Kuwait on the basis a private placement or public offering is, therefore, restricted in accordance with Decree Law No. 7 of 2010 and the bylaws thereto (as amended). No private or public offering of the Strategy is being made in Kuwait, and no agreement relating to the sale of the Strategy will be concluded in Kuwait. No marketing or solicitation or inducement activities are being used to offer or market the Strategy in Kuwait.

**Kingdom of Saudi Arabia**: This document is communicated by Nikko Asset Management Europe Ltd (Nikko AME), which is authorised and regulated by the Financial Services and Markets Act 2000 (as amended) (FSMA) and the rules of the Financial Conduct Authority (the FCA) in the United Kingdom (the FCA Rules). This document should not be reproduced, redistributed, or sent directly or indirectly to any other party or published in full or in part for any purpose whatsoever without a prior written permission from Nikko AME.

This document does not constitute investment advice or a personal recommendation and does not consider in any way the suitability or appropriateness of the subject matter for the individual circumstances of any recipient. In providing a person with this document, Nikko AME is not treating that person as a client for the purposes of the FCA Rules other than those relating to financial promotion and that person will not therefore benefit from any protections that would be available to such clients.

Nikko AME and its associates and/or its or their officers, directors or employees may have or have had positions or material interests, may at any time make purchases and/or sales as principal or agent, may provide or have provided corporate finance services to issuers or may provide or have provided significant advice or investment services in any investments referred to in this document or in related investments. Relevant confidential information, if any, known within any company in the Nikko AM group or Sumitomo Mitsui Trust Bank group and not available to Nikko AME because of regulations or internal procedure is not reflected in this document. The investments mentioned in this document may not be eligible for sale in some states or countries, and they may not be suitable for all types of investors.

**Oman**: The information contained in this document nether constitutes a public offer of securities in the Sultanate of Oman as contemplated by the Commercial companies law of Oman (Royal decree 4/74) or the Capital Markets Law of Oman (Royal Decree80/98, nor does it constitute an offer to sell, or the solicitation of any offer to buy non-Omani securities in the Sultanate of Oman as contemplated by Article 139 of the Executive Regulations to the Capital Market law (issued by Decision No. 1/2009). This document is not intended to lead to the conclusion of any contract of whatsoever nature within the territory of the Sultanate of Oman.

**United Arab Emirates (excluding DIFC)**: This document and the information contained herein, do not constitute, and is not intended to constitute, a public offer of securities in the United Arab Emirates and accordingly should not be construed as such. The Strategy is only being offered to a limited number of investors in the UAE who are (a) willing and able to conduct an independent investigation of the risks involved in an investment in such Strategy, and (b) upon their specific request.

The Strategy has not been approved by or licensed or registered with the UAE Central Bank, the Securities and Commodities Authority or any other relevant licensing authorities or governmental agencies in the UAE. This document is for the use of the named addressee only and should not be given or shown to any other person (other than employees, agents or consultants in connection with the addressee's consideration thereof).

No transaction will be concluded in the UAE and any inquiries regarding the Strategy should be made to Nikko Asset Management Europe Ltd.