



# EMERGING MARKETS QUARTERLY: NAVIGATING AN INFLECTION POINT

## Q3 2018 Insights

The trade war between the US and China appears to be morphing into deeper and more protracted conflict as reflected in a recent speech by US Vice President Mike Pence, who criticised China not just for trade practices but more fundamentally for its broad political and economic model.

Clearly the speech was designed to appeal to the Republican base as mid-term elections approach, but grievances with China are increasingly finding bipartisan support on the belief that China has yet to become a "responsible stakeholder" – a term coined in 2005 by then-Deputy Secretary of State Robert Zoellick to describe how China ought to work with the US "to sustain the international system that enabled its success."

Calling it a new cold war may be early, but it is fair to say that a mutual distrust or at least increasingly divergent perspectives should not be underestimated and likely cannot be undone by a simple truce on the trade war. Global supply chains have already been disrupted by tariffs, and now disruptions look likely to persist – particularly in areas of technology deemed a national security interest.

Presidents Trump and Xi are due to meet at the G20 summit in Argentina in late November, but so far there is no apparent olive branch beyond the late-August US decision to limit new tariffs on USD200 billion of US imports to just 10% before they rise to 25% at the beginning of 2019, should a resolution not be found.

We still believe a deal is possible to avert the inevitable pain of a 25% tariff on both sides of the Pacific. However, the overall conflict looks set to continue through various channels which will likely have a long-lasting effect as globalisation remains in reverse.

The outlook for EM is complex. On one hand, global growth appears supported on the back of US fiscal stimulus and China's recent shift toward easing. On the other hand, the growth boost attributable US fiscal stimulus is beginning to wane while the US Federal Reserve (Fed) continues to tighten, and China easing has yet to transmit into the real economy.

Despite returning confidence in markets like Turkey and Argentina which formed the epicentre of EM stress early in the third quarter, financial conditions still remain overall tight across EM.

We had hoped growth momentum slowing in the US and returning elsewhere would ease dollar strength. However, China easing against US tightening, coupled with renewed European concerns in the form of Italy remaining defiant on fiscal budgets, continue to support the dollar.

EM is unambiguously cheap, but policies and their impact on the growth outlook will remain key determinants of earnings and therefore market direction. Over the remaining months of this year, we are keeping a close watch on three key signposts:

- Tariffs: We still believe some form of agreement is possible to avert the pain of a 25% tariff in 2019. Markets would clearly find relief on such an outcome, but the forces driving de-globalisation are likely to remain intact, which is a headwind for corporate earnings.
- China credit impulse: Deleveraging coupled with rising defaults have so far limited the transmission of China easing to credit expansion. The credit impulse remains negative where demand is so far not matching new offered supply. Given its capacity to control credit, we suspect China will make adjustments as necessary to lift the credit impulse.
- Fed policy: Tightening looks set to continue, though if equities continue to sell off, at some point the Fed will need to consider the negative wealth effect and perhaps a diminishing impact of the fiscal stimulus. Any move to downshift tightening would be a firm near-term positive. Nevertheless, the perceived inability of the US to fully normalise rates could ultimately be deemed a longer-term negative for risk appetite.



# Asia growth eases, while valuations are attractive on earnings momentum

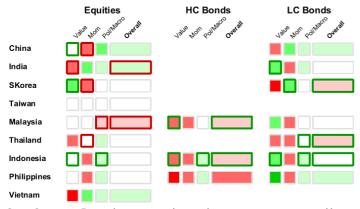
Momentum shifted negative both for China and South Korea equities on the back of trade wars, which are expected to reverberate across the Asia supply chain. In both cases, the momentum downgrade was offset by an uptick in valuations. Despite risk to the supply chain from trade wars, earnings and growth still look resilient.

India equities were downgraded in August due to rich valuations and a more challenging macro outlook. Equities subsequently corrected harshly driven by a major credit default (IL&FS) demonstrating that the banking system remains weak despite efforts to recapitalise and streamline bankruptcy laws. On balance, banks and credit services deserve caution, while service exporters (IT) may well reap the benefits of a weaker currency.

South Korean local currency (LC) bonds were upgraded with momentum shifting positive as rate hikes look unlikely due to the country's soft macro outlook including trade war concerns. While nominal rates in local terms look paltry (2.3% 10-year yield), hedged returns in USD are increasingly attractive given Fed rate hikes. Thailand LC bonds were similarly upgraded for relatively easy monetary policy and attractive hedged yields.

Malaysian equities were downgraded because of deteriorating growth prospects due to abandonment of infrastructure projects and the slowing stimulative effects of GST being reduced to zero. Malaysia hard currency (HC) was upgraded due to marginally improved valuations.

#### **Asset Class Scores**



Score Summary: For each country and asset class, scores are represented by colours – white is neutral, green is positive and red is negative. The overall score is shown to the right with the underlying scores – value, momentum and political/macro – shown to the left. The border shows grey for no score change, while green shows positive and red negative.

The asset classes mentioned herein are a reflection of the portfolio manager's current view of the investment strategies taken on behalf of the portfolio managed. These comments should not be constituted as an investment research or recommendation advice. Any prediction, projection or forecast on sectors, the economy and/or the market trends is not necessarily indicative of their future state or likely performances.

#### A new safe asset: China bonds

Asset allocators have struggled in 2018 with traditionally "safe" assets. Developed market (DM) bonds have not been exhibiting their normal safe characteristics as equities and DM bonds are increasingly selling off together.

Increasingly, China bonds looks like the safer asset relative to DM bonds – strongly outperforming DM peers over the last five years with performance further diverging in 2018.

Chart 1: China versus DM bond performance (local FX)



Source: Bloomberg, October 2018

China faces many challenges ahead, including deleveraging and now trade wars, but significant foreign buying suggests spreading confidence that Beijing can, in fact, navigate these difficult waters.

Chart 2: Foreign buying of China bonds



Source: Bloomberg, October 2018

Foreigners currently own only 2.3% of the third largest bond market in the world. As China bonds are due to be included in the Global Aggregate index beginning in April 2019, this should provide a crucial source of capital inflows to offset outflow pressures as China opens its capital account.

China is easing, which is weakening the currency at the margin, but a deeper devaluation is still highly unlikely given the much greater utility in keeping the currency stable to support foreign inflows to its bond and also equity markets.

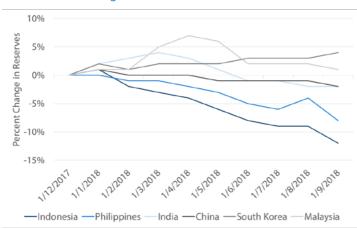
#### FX reserves drain offers real yield gain

Portfolio outflows have been particularly acute for those countries with current account deficits including Indonesia,



India and the Philippines, reflected as a significant drain on FX reserves.

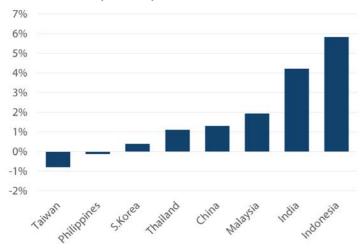
Chart 3: Asian change in FX reserves



Source: Bloomberg, September 2018

Central banks have raised rates to lend currency support as well as to adjust external deficits, but outside of the Philippines, inflation remains broadly at bay driving real yields to compelling levels in Indonesia and India.

Chart 4: Asia 10-year real yields



Source: Bloomberg, October 2018

While difficult external conditions may continue to weigh on Indonesia and India local currency bonds over the near term, high real yields and a benign inflation outlook should limit further downside. Both bonds are rated neutral for the current headwinds, but the return outlook is increasingly asymmetric in favour of upside as these pressures subside.

# EMEA regaining its footing

Turkey and South Africa assets were both downgraded for rising political risk, though recent developments have helped to restore confidence – particularly in Turkey for its returns to orthodox policy including a 625 basis point rate hike with a plan (albeit short on details) for a fiscal adjustment.

Prior to the rate hike, President Erdogan lashed out at the US and markets in general for punishing his alternative view of economics and policy. Since then, the president has

capitulated on all fronts – at least for now – which markets are not surprisingly rewarding.

More relief is likely to be on the way given the recent release of American pastor Andrew Brunson whose detention for alleged terrorist activity had been the catalyst for US sanctions and tariffs against Turkey.

Inflation rose to 24.5% in September, and with the policy rate only at 24%, the central bank will need to stay vigilant. The devil will be in the details of the fiscal plan and management of the teetering banking system that is struggling against extremely tight liquidity and rising non-performing loans. The imminent economic adjustment and recession will be brutal.

#### **Asset Class Scores**



Score Summary: For each country and asset class, scores are represented by colours – white is neutral, green is positive and red is negative. The overall score is shown to the right with the underlying scores – value, momentum and political/macro – shown to the left. The border shows grey for no score change, while green shows positive and red negative.

The asset classes mentioned herein are a reflection of the portfolio manager's current view of the investment strategies taken on behalf of the portfolio managed. These comments should not be constituted as an investment research or recommendation advice. Any prediction, projection or forecast on sectors, the economy and/or the market trends is not necessarily indicative of their future state or likely performances.

#### South Africa: a fine line against junk

President Cyril Ramaphosa walks a fine line, delicately pushing populist policy (just enough) to maintain support amongst his increasingly divided African National Congress (ANC) party for the upcoming 2019 elections while at the same time building a high-quality economic team to put the country back on a fiscally sustainable path.

Appealing to all stakeholders has not been easy and at times humiliating, such as when Trump tweeted against the proposed constitutional amendment for land expropriation without compensation – a policy that Ramaphosa ultimately is likely to water down following the 2019 elections.

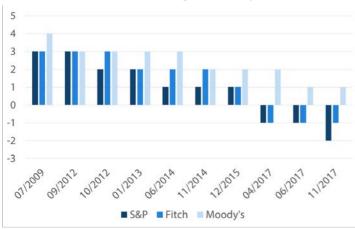
The economy officially entered recession in the second quarter as GDP contracted by 0.7%. Fortunately, inflation moderated allowing the central bank to keep rates steady at 6.5% while a modest stimulus package is hoped to lift the economy while not being too rich to risk further fiscal slippage.

Markets were heartened by the appointment of Tito Mboweni as the country's fifth finance minister in less than three years. However, the reprieve was short-lived given his recent acknowledgement of near-term fiscal slippage.

All eyes are now on Moody's, which is the only ratings agency holdout for not downgrading the country's debt to junk.



Chart 5: South Africa credit rating relative to junk



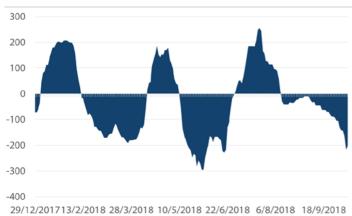
Source: Bloomberg, October 2018

The Moody's decision remains crucial, simply because a decision to downgrade would lead to the removal of the country's bonds from the WGBI index, which would drive significant capital outflows.

#### **Russia sanctions rollercoaster**

President Trump called for more sanctions against Russia on further evidence of Russia's connection with the Skripal poisoning in the UK and election tampering at home. The relentless call for new sanctions has taken a toll in the form of investment outflows, as shown in Chart 6 where Russia ETF outflows have been accelerating.

Chart 6: VanEck Russia ETF, rolling 30-day flows



Source: Bloomberg, October 2018

On the brighter side, additional sanctions likely averted the passage of a far more punishing sanctions bill being pushed through Congress, partly driven by Trump's (less than stellar) performance in Helsinki.

Meanwhile, the Mueller investigation goes on, but his investigation team is shrinking as agents have been redeployed back to prior posts. To date, there is no evident smoking gun to suggest collusion, but the findings will be important to determine the potential for further sanctions.

Meanwhile, Trump has found some success in at least shifting some of the sovereign interference narrative from Russia to China.

We have long held the view that Russian economic policy is a firm positive – both for monetary and fiscal restraint which is quite different than the boom and bust cycles that followed the price of oil for the last several decades.

Today, the price of oil has continued to rise while fiscal restraint has reduced the required price of oil to USD53 per barrel to meet fiscal targets. Meanwhile, growth continues to pick up on the back of more investment, so Russia appears reasonably well-insulated against the sanctions' onslaught.

Chart 7: Price of oil versus required price to meet fiscal target



Source: Bloomberg, October 2018

### LatAm commodity kick and political hope

Positive political developments and China stimulus lent support to LatAm assets on the prospect of commodity demand. Importantly, Mexico and Canada separately closed trade deals with the US, rebranded as USMCA which is much the same as NAFTA, though with a protectionist tone.

Brazil local currency bonds were downgraded for downshifting momentum, though they have since seen respite as markets judged Jair Bolsonaro's win in the first round of the presidential election as a better outcome than the PT's alternative candidate.

Chile equities were downgraded for deteriorating momentum and valuations. Equities followed copper up from early September but have since broken down again to new lows despite relatively resilient growth. Still, equities are expensive, tax cuts did not materialise and monetary tightening is likely to start later in the year as inflation is projected to pick up.

Argentina equities were downgraded because of rising inflation and an increasingly harsh economic adjustment ahead.



#### **Asset Class Scores**



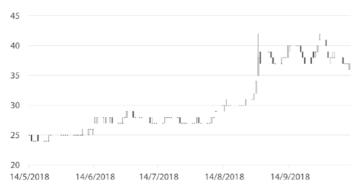
Score Summary: For each country and asset class, scores are represented by colours – white is neutral, green is positive and red is negative. The overall score is shown to the right with the underlying scores – value, momentum and political/macro – shown to the left. The border shows grey for no score change, while green shows positive and red negative.

The asset classes mentioned herein are a reflection of the portfolio manager's current view of the investment strategies taken on behalf of the portfolio managed. These comments should not be constituted as an investment research or recommendation advice. Any prediction, projection or forecast on sectors, the economy and/or the market trends is not necessarily indicative of their future state or likely performances.

#### Argentina back from the brink

President Mauricio Macri made the mistake of disclosing a deal with the IMF to front-load 2019 disbursements when, in fact, no deal at been struck, leading to a currency meltdown in late August.

#### Chart 8: Argentina Peso



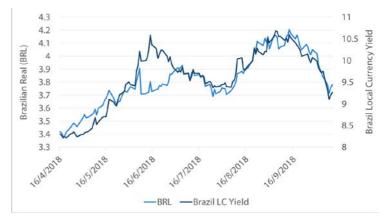
Source: Bloomberg, October 2018

Returning to the IMF (so quickly) required a much deeper fiscal adjustment which has since restored market confidence. While numerous economic and political hurdles remain, so far the projected fiscal adjustment looks credible.

#### **Brazil near-term election relief**

Brazil LC was downgraded due to momentum shifting negative against challenged valuations and macro politics. However, like other EM markets stressed during the summer months (and consequently oversold), the first round of the Presidential election favouring Bolsonaro over the hard-left alternative was enough to offer near-term relief. Bond yields compressed and the currency strengthened, but we still see many challenges ahead that do not warrant an upgrade at this time.

Chart 9: Brazil local bonds and currency (BRL)



Source: Bloomberg 2018

#### **Important Information**

This document is prepared by Nikko Asset Management Co., Ltd. and/or its affiliates (**Nikko AM**) and is for distribution only under such circumstances as may be permitted by applicable laws. This document does not constitute investment advice or a personal recommendation and it does not consider in any way the suitability or appropriateness of the subject matter for the individual circumstances of any recipient.

This document is for information purposes only and is not intended to be an offer, or a solicitation of an offer, to buy or sell any investments or participate in any trading strategy. Moreover, the information in this material will not affect Nikko AM's investment strategy in any way. The information and opinions in this document have been derived from or reached from sources believed in good faith to be reliable but have not been independently verified. Nikko AM makes no guarantee, representation or warranty, express or implied, and accepts no responsibility or liability for the accuracy or completeness of this document. No reliance should be placed on any assumptions, forecasts, projections, estimates or prospects contained within this document. This document should not be regarded by recipients as a substitute for the exercise of their own judgment. Opinions stated in this document may change without notice.

In any investment, past performance is neither an indication nor guarantee of future performance and a loss of capital may occur. Estimates of future performance are based on assumptions that may not be realised. Investors should be able to withstand the loss of any principal investment. The mention of individual stocks, sectors, regions or countries within this document does not imply a recommendation to buy or sell.

Nikko AM accepts no liability whatsoever for any loss or damage of any kind arising out of the use of all or any part of this document, provided that nothing herein excludes or restricts any liability of Nikko AM under applicable regulatory rules or requirements.

All information contained in this document is solely for the attention and use of the intended recipients. Any use beyond that intended by Nikko AM is strictly prohibited.

**Japan**: The information contained in this document pertaining specifically to the investment products is not directed at persons in Japan nor is it intended for distribution to persons in Japan. Registration Number: Director of the Kanto Local Finance Bureau (Financial Instruments firms) No. 368 Member Associations: The Investment Trusts Association, Japan/Japan Investment Advisers Association/Japan Securities Dealers Association.

**United Kingdom and rest of Europe**: This document constitutes a financial promotion for the purposes of the Financial Services and Markets Act 2000 (as amended) (FSMA) and the rules of the Financial Conduct Authority (the FCA) in the United Kingdom (the FCA Rules).

This document is communicated by Nikko Asset Management Europe Ltd, which is authorised and regulated in the United Kingdom by the FCA (122084). It is directed only at (a) investment professionals falling within article 19 of the Financial Services and Markets Act 2000 (Financial Promotions) Order 2005, (as amended) (the Order) (b) certain high net worth entities within the meaning of



article 49 of the Order and (c) persons to whom this document may otherwise lawfully be communicated (all such persons being referred to as relevant persons) and is only available to such persons and any investment activity to which it relates will only be engaged in with such persons.

**United States**: This document is for information purposes only and is not intended to be an offer, or a solicitation of an offer, to buy or sell any investments. This document should not be regarded as investment advice. This document may not be duplicated, quoted, discussed or otherwise shared without prior consent. Any offering or distribution of a Fund in the United States may only be conducted via a licensed and registered broker-dealer or a duly qualified entity. Nikko Asset Management Americas, Inc. is a United States Registered Investment Adviser.

**Singapore**: This document is for information only with no consideration given to the specific investment objective, financial situation and particular needs of any specific person. You should seek advice from a financial adviser before making any investment. In the event that you choose not to do so, you should consider whether the investment selected is suitable for you. Nikko Asset Management Asia Limited is a regulated entity in Singapore.

**Hong Kong**: This document is for information only with no consideration given to the specific investment objective, financial situation and particular needs of any specific person. You should seek advice from a financial adviser before making any investment. In the event that you choose not to do so, you should consider whether the investment selected is suitable for you. The contents of this document have not been reviewed by the Securities and Futures Commission or any regulatory authority in Hong Kong. Nikko Asset Management Hong Kong Limited is a licensed corporation in Hong Kong.

**Australia**: Nikko AM Limited ABN 99 003 376 252 (**Nikko AM Australia**) is responsible for the distribution of this information in Australia. **Nikko AM Australia** holds Australian Financial Services Licence No. 237563 and is part of the Nikko AM Group. This material and any offer to provide financial services are for information purposes only. This material does not take into account the objectives, financial situation or needs of any individual and is not intended to constitute personal advice, nor can it be relied upon as such. This material is intended for, and can only be provided and made available to, persons who are regarded as Wholesale Clients for the purposes of section 761G of the Corporations Act 2001 (Cth) and must not be made available or passed on to persons who are regarded as Retail Clients for the purposes of this Act. If you are in any doubt about any of the contents, you should obtain independent professional advice.

**New Zealand**: Nikko Asset Management New Zealand Limited (Company No. 606057, FSP22562) is the licensed Investment Manager of Nikko AM NZ Investment Scheme and the Nikko AM NZ Wholesale Investment Scheme.

This material is for the use of researchers, financial advisers and wholesale investors (in accordance with Schedule 1, Clause 3 of the Financial Markets Conduct Act 2013 in New Zealand). This material has been prepared without taking into account a potential investor's objectives, financial situation or needs and is not intended to constitute personal financial advice, and must not be relied on as such. Recipients of this material, who are not wholesale investors, or the named client, or their duly appointed agent, should consult an Authorised Financial Adviser and the relevant Product Disclosure Statement or Fund Fact Sheet (available on our website www.nikkoam.co.nz).

**Kingdom of Bahrain:** The document has not been approved by the Central Bank of Bahrain which takes no responsibility for its contents. No offer to the public to purchase the Strategy will be made in the Kingdom of Bahrain and this document is intended to be read by the addressee only and must not be passed to, issued to, or shown to the public generally.

**Kuwait:** This document is not for general circulation to the public in Kuwait. The Strategy has not been licensed for offering in Kuwait by the Kuwaiti Capital Markets Authority or any other relevant Kuwaiti government agency. The offering of the Strategy in Kuwait on the basis a private placement or public offering is, therefore, restricted in accordance with Decree Law No. 7 of 2010 and the bylaws thereto (as amended). No private or public offering of the Strategy is being made in Kuwait, and no agreement relating to the sale of the Strategy will be concluded in Kuwait. No marketing or solicitation or inducement activities are being used to offer or market the Strategy in Kuwait.

**Kingdom of Saudi Arabia**: This document is communicated by Nikko Asset Management Europe Ltd (Nikko AME), which is authorised and regulated by the Financial Services and Markets Act 2000 (as amended) (FSMA) and the rules of

the Financial Conduct Authority (the FCA) in the United Kingdom (the FCA Rules). This document should not be reproduced, redistributed, or sent directly or indirectly to any other party or published in full or in part for any purpose whatsoever without a prior written permission from Nikko AME.

This document does not constitute investment advice or a personal recommendation and does not consider in any way the suitability or appropriateness of the subject matter for the individual circumstances of any recipient. In providing a person with this document, Nikko AME is not treating that person as a client for the purposes of the FCA Rules other than those relating to financial promotion and that person will not therefore benefit from any protections that would be available to such clients.

Nikko AME and its associates and/or its or their officers, directors or employees may have or have had positions or material interests, may at any time make purchases and/or sales as principal or agent, may provide or have provided corporate finance services to issuers or may provide or have provided significant advice or investment services in any investments referred to in this document or in related investments. Relevant confidential information, if any, known within any company in the Nikko AM group or Sumitomo Mitsui Trust Bank group and not available to Nikko AME because of regulations or internal procedure is not reflected in this document. The investments mentioned in this document may not be eligible for sale in some states or countries, and they may not be suitable for all types of investors.

Oman: The information contained in this document nether constitutes a public offer of securities in the Sultanate of Oman as contemplated by the Commercial companies law of Oman (Royal decree 4/74) or the Capital Markets Law of Oman (Royal Decree80/98, nor does it constitute an offer to sell, or the solicitation of any offer to buy non-Omani securities in the Sultanate of Oman as contemplated by Article 139 of the Executive Regulations to the Capital Market law (issued by Decision No. 1/2009). This document is not intended to lead to the conclusion of any contract of whatsoever nature within the territory of the Sultanate of Oman.

**Qatar (excluding QFC):** The Strategies are only being offered to a limited number of investors who are willing and able to conduct an independent investigation of the risks involved in an investment in such Strategies. The document does not constitute an offer to the public and should not be reproduced, redistributed, or sent directly or indirectly to any other party or published in full or in part for any purpose whatsoever without a prior written permission from Nikko Asset Management Europe Ltd (Nikko AME). No transaction will be concluded in your jurisdiction and any inquiries regarding the Strategies should be made to Nikko AME.

**United Arab Emirates (excluding DIFC)**: This document and the information contained herein, do not constitute, and is not intended to constitute, a public offer of securities in the United Arab Emirates and accordingly should not be construed as such. The Strategy is only being offered to a limited number of investors in the UAE who are (a) willing and able to conduct an independent investigation of the risks involved in an investment in such Strategy, and (b) upon their specific request.

The Strategy has not been approved by or licensed or registered with the UAE Central Bank, the Securities and Commodities Authority or any other relevant licensing authorities or governmental agencies in the UAE. This document is for the use of the named addressee only and should not be given or shown to any other person (other than employees, agents or consultants in connection with the addressee's consideration thereof).

No transaction will be concluded in the UAE and any inquiries regarding the Strategy should be made to Nikko Asset Management Europe Ltd.