#### FOR SOPHISTICATED INVESTORS ONLY

By Peter Sartori, Head of Asian Equity





# ASIAN EQUITY OUTLOOK

## Summary

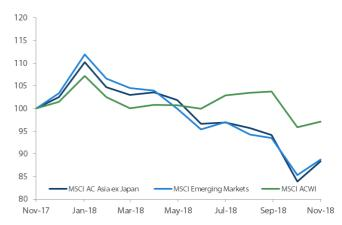
- The MSCI AC Asia ex Japan (AxJ) Index gained 5.3% in USD terms in November, despite persistent concerns over global growth and a slide in technology stocks. Toward the month-end, dovish comments by the US Federal Reserve caused markets to rebound. Subsequently, the US and China appeared to reach a temporary ceasefire in the trade war.
- India gained over 10% in USD terms, as a drop in oil prices eased worries over its current account deficit and lifted the rupee.
- China and Hong Kong outperformed despite lacklustre economic data. China was buoyed by the continued fiscal easing and increased liquidity, while Hong Kong rallied on expectations that the Fed could slow the pace of its interest rate hikes.
- Within ASEAN, Indonesia was the top performer, buoyed by the central bank's sixth policy hike this year, as well as a stimulus package designed to support the rupiah and boost growth.
- Malaysia and Thailand were weighed down by weak oil prices, declining by 1.0% and 0.3% in USD terms, respectively. Sentiment in Malaysia was further dampened by an austerity-tinged budget containing spending cuts and new taxes.
- The apparent truce between the US and China provided welcome relief to financial markets. Nonetheless, uncertainties persist. We believe focusing on first principles by investing in quality franchises benefiting from structural tailwinds is the way forward. Valuations remain extremely attractive across large swathes of the Asia ex-Japan universe. We have thus been adding to positions opportunistically, particularly in Hong Kong and China.

## **Asian Equity**

### **Market Review**

#### Asian equities gained in November

The MSCI AC Asia ex Japan (AxJ) Index rose by 5.3% in USD terms in November. Initially, persistent concerns over global growth and rising US borrowing costs weighed on sentiment. Technology stocks slid on the prospect of weak iPhone sales, while oil prices fell to their lowest level in over a year owing to broad risk aversion and growing US shale production. Toward the month-end, dovish comments by the Fed chief caused markets to rebound. Subsequently, China and the US appeared to reach a temporary ceasefire in the trade war, spurring stocks higher.



<sup>1-</sup>Year Market Performance of MSCI AC Asia ex Japan versus Emerging Markets versus All Country World Index

Source: Bloomberg, 30 November 2018. Returns are in USD. Past performance is not necessarily indicative of future performance.

#### MSCI AC Asia ex Japan versus Emerging Markets versus All Country World Index Price-to-Earnings





### India, China and Hong Kong outperformed

India saw a solid gain of 10.4% in USD terms. The drop in oil prices eased worries over its current account deficit and lifted the rupee, which rallied to a three-month high against the USD. That said, its 3Q18 economic growth moderated to 7.1%, hampered by a liquidity crunch in the banking system.

China and Hong Kong outperformed despite lacklustre economic data, with respective USD gains of 7.3% and 7.4%. China was buoyed by the continued fiscal easing and increased liquidity, while Hong Kong rallied on expectations that the Fed could slow the pace of its interest rate hikes. On the economic front, China's official manufacturing PMI fell to 50, largely owing to weakness in mid-sized and smaller factories and slowing growth in new orders. Hong Kong's 3Q18 GDP growth slowed to 2.9% year-on-year, as consumption growth fell and tourist arrivals were dented by the impact of Typhoon Mangkut. Separately, Tencent's shares jumped on its plans to partner LINE Corp. to roll out mobile payment services in Japan.

#### ASEAN markets saw broadly positive returns

ASEAN markets largely ended in positive territory, with the exception of Thailand and Malaysia. Indonesia was the top performer in the region, ending November 12.3% higher. Investors reacted positively to the central bank's surprise decision to hike policy rates for the sixth time this year. The government launched a stimulus package, which included tax cuts for commodity exporters, to support the rupiah and boost growth.

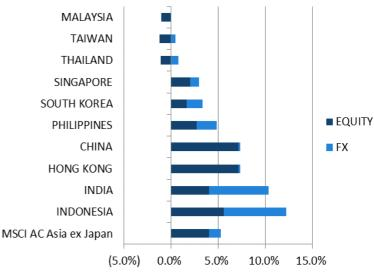
Malaysia and Thailand were weighed down by weak oil prices, declining by 1.0% and 0.3% in USD terms, respectively. Sentiment in Malaysia was further dampened by an austerity-tinged budget containing spending cuts and new taxes. Thailand was hurt by weaker-than-expected 3Q GDP growth, while the tourism sector was hit by a fall in Chinese visitors after a tour boat capsized.

#### Taiwan weighed down by political uncertainty

Taiwan declined by 0.7% and was among the region's biggest laggards. The ruling Democratic Progressive Party suffered a series of losses to the opposition Kuomintang in local elections, sparking political uncertainty and resulting in the resignation of President Tsai Ing-Wen as party head. The government lowered its growth forecasts for 2018 and 2019 amid concerns that trade tensions between the US and China could hurt demand for its exports.

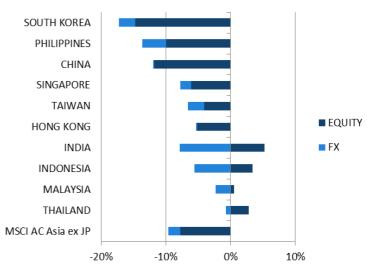
### MSCI AC Asia ex Japan Index<sup>1</sup>

For the month ending 30 November 2018



Source: Bloomberg, 30 November 2018

For the period from 30 November 2017 to 30 November 2018



Source: Bloomberg, 30 November 2018

<sup>1</sup>Note: Equity returns refer to MSCI indices quoted in local currencies while FX refers to local currency movement against USD. Returns are based on historical prices. Past performance is not necessarily indicative of future performance.

### **Market Outlook**

#### Valuations in Asia continue to be attractive

The apparent truce between the US and China, agreed at the recent G20 Summit in Argentina, provided welcome relief to financial markets. Nonetheless, the underlying issues might yet prove a bridge too far, and the 90-day window to arrive at resolutions might yet prove too small. Against this on-again-off-again backdrop, focusing on the first principles by investing in quality franchises benefiting from structural tailwinds is the way forward. Valuations remain extremely attractive across large swathes of the Asia ex-Japan universe. We have thus been adding to positions opportunistically, particularly in Hong Kong and China.

## Focus on China sectors orientated towards domestic consumption, healthcare and software

China's decision to ease back on financial deleveraging should not be construed as a policy volte-face. On the contrary, it remains firmly committed to putting its house in order, albeit at a less hurried pace than at the start of the year. That the recent policy easing has taken place through more formal channels, and that the 'national team' has not stepped in to buy equities are evidence that the desire to shift from quantity to quality is intact. We have added software to other core long-term holdings of insurance, healthcare and select consumer subsectors.

#### Have reduced exposure to India on valuation grounds

India, as always, remains a story of contrasts. The macro narrative remains tepid, with slowing growth, persistent core inflation, and rising political risk even as the companies themselves are singing a more bullish tune. While lower oil prices give the capital account, and consequently the rupee, welcome respite, expectations for growth in FY20 appear too optimistic. Thus, the recent market rally lowers the risk-reward equation. We therefore remain focused on strong private sector banks and the real estate sector.

#### Remain selective in South Korea and Taiwan

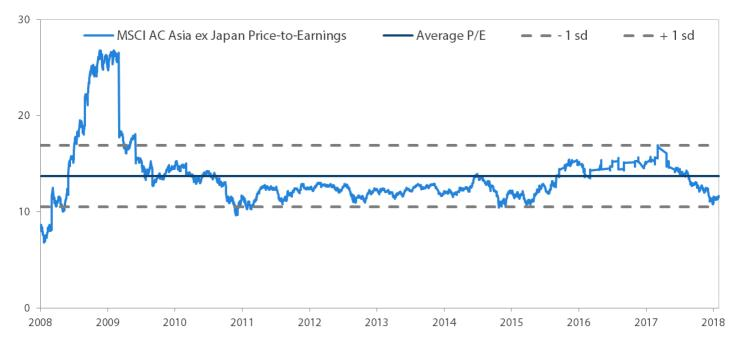
In South Korea, President Moon's approval ratings are languishing, even as conciliatory moves towards North Korea show some progress, owing to a lacklustre domestic economy. The ongoing US-China trade spat has proved painful for the technology sector in Korea and Taiwan, and some respite is likely in the short term, given recent developments. However, pending resolution of the trade dispute, there are long-term implications to the supply chain, warranting a selective stance in these tech-heavy markets. We remain focused on healthcare, electric vehicles and niche subsectors of the technology sector.

#### Maintain underweight in ASEAN

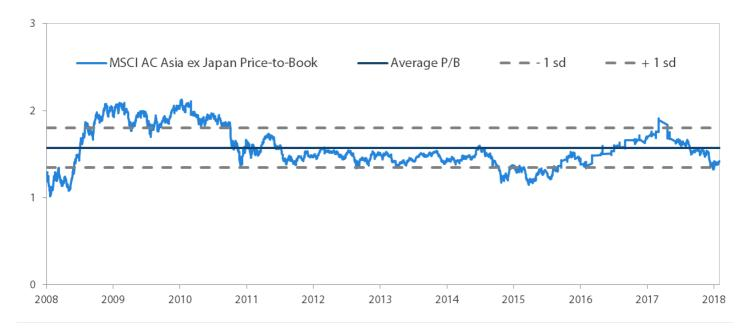
ASEAN offers dichotomous paths. Incipient consumption recovery and potentially easing political lethargy in Indonesia offers promise, while the opposite is true in Malaysia, which we continue to dislike. Delayed monetary tightening in the Philippines is yet to work its way through the economy, which warrants a wait-and-watch approach. On the other hand, signs that Thailand might hold elections next year, even as a healthy balance of payments will allow it to handle macro headwinds in the form of a stronger USD or lower oil prices, makes it our

## Appendix

### MSCI AC Asia ex Japan Price-to-Earnings



#### MSCI AC Asia ex Japan Price-to-Book



Source: Bloomberg, 30 November 2018. Ratios are computed in USD. The horizontal lines represent the average (the middle line) and one standard deviation on either side of this average for the period shown. Past performance is not necessarily indicative of future performance.

## **Important Information**

This document is prepared by Nikko Asset Management Co., Ltd. and/or its affiliates (**Nikko AM**) and is for distribution only under such circumstances as may be permitted by applicable laws. This document does not constitute investment advice or a personal recommendation and it does not consider in any way the suitability or appropriateness of the subject matter for the individual circumstances of any recipient.

This document is for information purposes only and is not intended to be an offer, or a solicitation of an offer, to buy or sell any investments or participate in any trading strategy. Moreover, the information in this material will not affect Nikko AM's investment strategy in any way. The information and opinions in this document have been derived from or reached from sources believed in good faith to be reliable but have not been independently verified. Nikko AM makes no guarantee, representation or warranty, express or implied, and accepts no responsibility or liability for the accuracy or completeness of this document. No reliance should be placed on any assumptions, forecasts, projections, estimates or prospects contained within this document. This document should not be regarded by recipients as a substitute for the exercise of their own judgment. Opinions stated in this document may change without notice.

In any investment, past performance is neither an indication nor guarantee of future performance and a loss of capital may occur. Estimates of future performance are based on assumptions that may not be realised. Investors should be able to withstand the loss of any principal investment. The mention of individual stocks, sectors, regions or countries within this document does not imply a recommendation to buy or sell.

Nikko AM accepts no liability whatsoever for any loss or damage of any kind arising out of the use of all or any part of this document, provided that nothing herein excludes or restricts any liability of Nikko AM under applicable regulatory rules or requirements.

All information contained in this document is solely for the attention and use of the intended recipients. Any use beyond that intended by Nikko AM is strictly prohibited.

Japan: The information contained in this document pertaining specifically to the investment products is not directed at persons in Japan nor is it intended for distribution to persons in Japan. Registration Number: Director of the Kanto Local Finance Bureau (Financial Instruments firms) No. 368 Member Associations: The Investment Trusts Association, Japan Investment Advisers Association.

**United Kingdom and rest of Europe**: This document constitutes a financial promotion for the purposes of the Financial Services and Markets Act 2000 (as amended) (FSMA) and the rules of the Financial Conduct Authority (the FCA) in the United Kingdom (the FCA Rules).

This document is communicated by Nikko Asset Management Europe Ltd, which is authorised and regulated in the United Kingdom by the FCA (122084). It is directed only at (a) investment professionals falling within article 19 of the Financial Services and Markets Act 2000 (Financial Promotions) Order 2005, (as amended) (the Order) (b) certain high net worth entities within the meaning of article 49 of the Order and (c) persons to whom this document may otherwise lawfully be communicated (all such persons being referred to as relevant persons) and is only available to such persons and any investment activity to which it relates will only be engaged in with such persons.

**United States:** This document is for information purposes only and is not intended to be an offer, or a solicitation of an offer, to buy or sell any investments. This document should not be regarded as investment advice. This document may not be duplicated, quoted, discussed or otherwise shared without prior consent. Any offering or distribution of a Fund in the United States may only be conducted via a licensed and registered broker-dealer or a duly qualified entity. Nikko Asset Management Americas, Inc. is a United States Registered Investment Adviser.

**Singapore:** This document is for information only with no consideration given to the specific investment objective, financial situation and particular needs of any specific person. You should seek advice from a financial adviser before making any investment. In the event that you choose not to do so, you should consider whether the investment selected is suitable for you. This publication has not been reviewed by the Monetary Authority of Singapore. Nikko Asset Management Asia Limited is a regulated entity in Singapore.

Hong Kong: This document is for information only with no consideration given to the specific investment objective, financial situation and particular needs of any specific person. You should seek advice from a financial adviser before making any investment. In the event that you choose not to do so, you should consider whether the investment selected is suitable for you. The contents of this document have not been reviewed by the Securities and Futures Commission or any regulatory authority in Hong Kong. Nikko Asset Management Hong Kong Limited is a licensed institution in Hong Kong. **Australia:** Nikko AM Limited ABN 99 003 376 252 (Nikko AM Australia) is responsible for the distribution of this information in Australia. Nikko AM **Australia** holds Australian Financial Services Licence No. 237563 and is part of the Nikko AM Group. This material and any offer to provide financial services are for information purposes only. This material does not take into account the objectives, financial situation or needs of any individual and is not intended to constitute personal advice, nor can it be relied upon as such. This material is intended for, and can only be provided and made available to, persons who are regarded as Wholesale Clients for the purposes of section 761G of the Corporations Act 2001 (Cth) and must not be made available or passed on to persons who are regarded as Retail Clients for the purposes of this Act. If you are in any doubt about any of the contents, you should obtain independent professional advice.

**New Zealand:** Nikko Asset Management New Zealand Limited (Company No. 606057, FSP22562) is the licensed Investment Manager of Nikko AM NZ Investment Scheme, the Nikko AM NZ Wholesale Investment Scheme and the Nikko AM KiwiSaver Scheme.

This material is for the use of researchers, financial advisers and wholesale investors (in accordance with Schedule 1, Clause 3 of the Financial Markets Conduct Act 2013 in New Zealand). This material has been prepared without taking into account a potential investor's objectives, financial situation or needs and is not intended to constitute personal financial advice, and must not be relied on as such. Recipients of this material, who are not wholesale investors, or the named client, or their duly appointed agent, should consult an Authorised Financial Adviser and the relevant Product Disclosure

Statement or Fund Fact Sheet (available on our website: www.nikkoam.co.nz). **Kingdom of Bahrain:** The document has not been approved by the Central Bank of Bahrain which takes no responsibility for its contents. No offer to the public to purchase the Strategy will be made in the Kingdom of Bahrain and this document is intended to be read by the addressee only and must not be passed to, issued to, or shown to the public generally.

**Kuwait:** This document is not for general circulation to the public in Kuwait. The Strategy has not been licensed for offering in Kuwait by the Kuwaiti Capital Markets Authority or any other relevant Kuwaiti government agency. The offering of the Strategy in Kuwait on the basis a private placement or public offering is, therefore, restricted in accordance with Decree Law No. 7 of 2010 and the bylaws thereto (as amended). No private or public offering of the Strategy is being made in Kuwait, and no agreement relating to the sale of the Strategy will be concluded in Kuwait. No marketing or solicitation or

inducement activities are being used to offer or market the Strategy in Kuwait. **Kingdom of Saudi Arabia:** This document is communicated by Nikko Asset Management Europe Ltd (Nikko AME), which is authorised and regulated by the Financial Services and Markets Act 2000 (as amended) (FSMA) and the rules of the Financial Conduct Authority (the FCA) in the United Kingdom (the FCA Rules). This document should not be reproduced, redistributed, or sent directly or indirectly to any other party or published in full or in part for any purpose whatsoever without a prior written permission from Nikko AME. This document does not constitute investment advice or a personal

recommendation and does not consider in any way the suitability or appropriateness of the subject matter for the individual circumstances of any recipient. In providing a person with this document, Nikko AME is not treating that person as a client for the purposes of the FCA Rules other than those relating to financial promotion and that person will not therefore benefit from any protections that would be available to such clients.

Nikko AME and its associates and/or its or their officers, directors or employees may have or have had positions or material interests, may at any time make purchases and/or sales as principal or agent, may provide or have provided corporate finance services to issuers or may provide or have provided significant advice or investment services in any investments referred to in this document or in related investments. Relevant confidential information, if any, known within any company in the Nikko AM group or Sumitomo Mitsui Trust Bank group and not available to Nikko AME because of regulations or internal procedure is not reflected in this document. The investments mentioned in this document may not be eligible for sale in some states or countries, and they may not be suitable for all types of investors.

Oman: The information contained in this document nether constitutes a public offer of securities in the Sultanate of Oman as contemplated by the Commercial companies law of Oman (Royal decree 4/74) or the Capital Markets Law of Oman (Royal Decree80/98, nor does it constitute an offer to sell, or the solicitation of any offer to buy non-Omani securities in the Sultanate of Oman as contemplated by Article 139 of the Executive Regulations to the Capital Market law (issued by Decision No. 1/2009). This document is not intended to lead to the conclusion of any contract of whatsoever nature within the territory of the Sultanate of Oman. Qatar (excluding QFC): The Strategies are only being offered to a limited number of investors who are willing and able to conduct an independent investigation of the risks involved in an investment in such Strategies. The document does not constitute an offer to the public and should not be reproduced, redistributed, or sent directly or indirectly to any other party or published in full or in part for any purpose whatsoever without a prior written permission from Nikko Asset Management Europe Ltd (Nikko AME). No

transaction will be concluded in your jurisdiction and any inquiries regarding the Strategies should be made to Nikko AME.

United Arab Emirates (excluding DIFC): This document and the information contained herein, do not constitute, and is not intended to constitute, a public offer of securities in the United Arab Emirates and accordingly should not be construed as such. The Strategy is only being offered to a limited number of investors in the UAE who are (a) willing and able to conduct an independent investigation of the risks involved in an investment in such Strategy, and (b) upon their specific request.

The Strategy has not been approved by or licensed or registered with the UAE Central Bank, the Securities and Commodities Authority or any other relevant licensing authorities or governmental agencies in the UAE. This document is for the use of the named addressee only and should not be given or shown to any other person (other than employees, agents or consultants in connection with the addressee's consideration thereof).

No transaction will be concluded in the UAE and any inquiries regarding the Strategy should be made to Nikko Asset Management Europe Ltd.