By Brad Potter, Head of Australian Equities



AUGUST 2018 REPORTING SEASON: THE GOOD, THE BAD AND THE ODDLY

The reporting season

Confession season was eerily quiet leading into reporting season, unlike the noise from the Royal Commission and the incredible events out of Canberra, where another Prime Minister didn't reach their full term. The global equity backdrop was in a state of flux with the ongoing Trump-induced trade debate/war raging, mixed signals from Beijing regarding a policy/stimulus response, and the incredible divergence of performance between growth over value surely due a retracement.

Result day volatility was remarkable for some and the median stock deviation of 3.5% much larger then we have seen over the past five years. High growth and high PE names were squeezed higher, often on poor results and outlooks. The heavily shorted stocks outperformed during the month, driven by better than feared results and M&A activity (TPG Telecom and Santos).

The AUD weakness, retracing some 11.4% from year highs and down 7.7% since mid-April 2018, creates an earnings tailwind for the many stocks that are leveraged to a falling AUD. Nikko AM has been overweight offshore earners for a while, given the attractive valuation of a number of the companies. The lower AUD is positive for the economy and increases the competitiveness of export industries such as education, agriculture and tourism.

According to Deutsche Bank, 52% of companies beat their forecasts, which is in line with the 5-year average (Chart 1), whereas only 39% of companies upgraded, which is below the 5-year average. Morgan Stanley calculated that earnings beats were rewarded by a day 1 move of +2.7% and misses fell by -1.9%.

Chart 1 Changes to Deutsche Bank earnings during reporting season



Source: Deutsche Bank, company data

This reporting season has been slightly more volatile over the month on average. Annualised return dispersions were 30.4% compared to an average of 24.8%, indicating there have been more surprises. However, looking at the average price move on the day of a result versus their normal daily volatility confirms the share price moves were extreme. During August the share price moves on result days were 4.6x greater than average daily movements outside of reporting seasons. This compares to the historic average move during reporting seasons of 2.5x (Chart 2).

nikko am

Chart 2 Share Price reactions on earnings day



Source: Goldman Sachs

O value, value, wherefore art thou value?

With apologies to the 'Bard of Avon', the market is becoming lost in its desire to chase growth with little or no attention to the value they are paying. The divergence between value and growth has been widening over the past five years and certainly picked up over the past 12 months (as discussed in Nikko AM Portfolio and Senior Analyst, Jason Kim's August 2018 article '<u>Value vs</u> <u>Growth and the Divergence to the Extreme</u>'). This is well illustrated in Chart 3, which shows the growth vs value ratio, and Chart 4, which shows the enormous variance between the PE ratios of value and growth stocks.

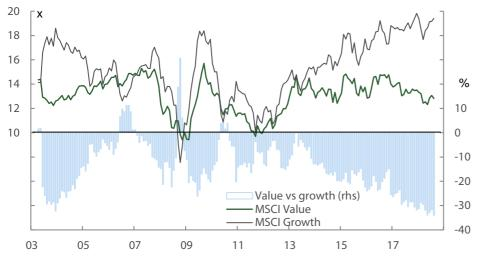
Chart 3 Total returns by style



Source: Datastream, Deutsche Bank

nikko am

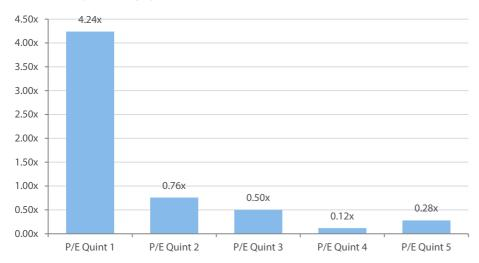
Chart 4 MSCI Australia forward PE ratios



Source: Datastream, Deutsche Bank

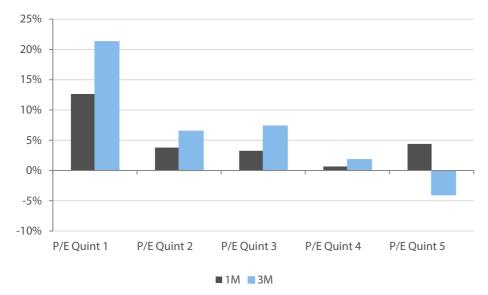
The 2018 fiscal reporting season has seen this take a further incredible step up, with the top PE quintile stocks expanding their 1year forward PE by a further 4.2pts (or 10%), despite earnings falling by 2 – 3%. This contrasted with the bottom two P/E quintiles that were largely flat over the month (Chart 5). One of the poster children of this move is Domino's Pizza, which released a result that was materially below guidance and market expectations. After initially falling 13% it finished the month 5% (including dividends) above the price it was prior to the result.

Chart 5 P/E expansion by quintile



Source: JP Morgan

Chart 6 1-month and 3-month P/E expansion by quartile



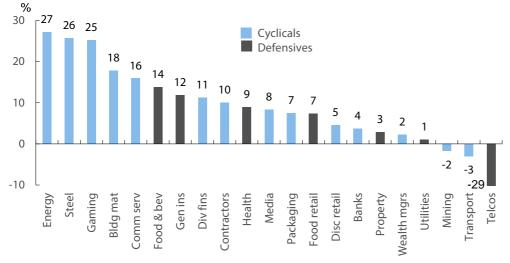
Source: JP Morgan

A retracement of this bubble-like trend must be a high probability given the extreme levels.

Some takeaways from reporting season

- **Cost inflation** within the US has impacted a number of Australian companies, including James Hardie Industries (JHX), Brambles Limited (BXB), Amcor Limited (AMC) and Ansell Limited (ANN). Some of the companies have the ability to pass on the costs via pass-through arrangements, but often with a lag. These ongoing cost pressures warrant a close eye, given some are stock-specific raw material costs whereas others, such as rising freight and energy costs, are market-wide.
- **Cost pressures** are emerging within Australia after years of cost out initiatives. Electricity prices and labour costs (particularly in the resources space in Western Australia) were called out. However, in aggregate they still remain quite benign, with little evidence of domestic wage pressure outside of construction and mining.
- The bank results and trading updates showed little sign of deteriorating asset quality and bad debts remain at extremely low levels. Mortgage loan growth continues to slow, as expected, with little sign of life in business lending. Net interest margins are under pressure, but recent out-of-cycle rate rises alleviate this concern. Given the Royal Commission, the ongoing increase in compliance costs shows no sign of abating.
- **The earnings outlook** remains strong at 9.8% NPAT growth for FY19 despite a moderation during reporting season (-1.9%). The modest downward revision is not surprising given the high expectations going into results season. The breadth of the positive earnings growth is surprisingly high with only mining, transport and telcos in negative territory (Chart 7).
- **Capital management** is an ongoing theme driven by the combination of strong balance sheets and modest capex plans, together with management being acutely aware of shareholder claims on profit. The capital has been delivered by a combination of on-market buybacks and special dividends. Payout ratios were a little higher than expected during the results, albeit they continue to moderate after breaching historic highs. The higher likelihood of a Labor government may incentivise companies to accelerate the distribution of excess franking credits.

Chart 7 FY19 NPAT vs PCP



Source: Company data, Deutsche Bank

The Banks and Financials continue to get a Royal Commission thrashing

The ongoing Royal Commission sessions have been brutal for those financial services companies pulled into its vortex. It is worth noting that the Royal Commission was not a comprehensive review of systemic lending practices, but rather an exercise in shedding light on the very worst cases of poor lending practice and outcomes. That is, the banks were asked to present to the Royal Commission their very worst case of bad practice.

From this we learnt that a large part of the problem is third party distribution, i.e. mortgage brokers, who in some instances were gaming the banks' internal processes. We also learnt that APRA has been tightening bank lending practices for a few years. From this information, we do not expect significant changes to banking practices, with the exception of increased scrutiny and reduced reliance on third party distribution.

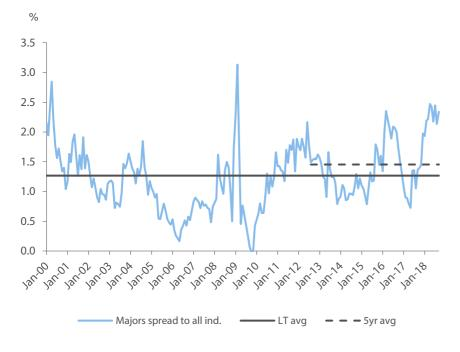
Nevertheless, increased compliance costs will continue, and credit availability to consumers will be less in quantum and more difficult to obtain, as the banks become more disciplined. Exiting of the wealth management arms has accelerated, leaving only Westpac in a decent position. Given most of the conduct issues have been around the wealth part of the businesses, the simplification of bank operations can only be viewed positively.

Higher funding costs, accelerated interest-only loan switching and front-to-back-book discounting have all adversely impacted retail banking. The recent Westpac mortgage re-pricing and further non-major bank repricing will help alleviate some of the pressures. We expect the other major banks to follow.

Despite operating conditions not being as rosy as in the past, with credit growth likely to be low for some time, bank valuations look extremely attractive, with little short- to medium-term risk around a systemic bad debt cycle. Banks are currently trading at a 30 – 40% PE discount to All Industrials and the very attractive and sustainable 6.3% fully franked (9% gross) dividend also appeals. The dividend is around 50bps over the long-term average and is at a dividend spread of 230bps over the industrials, which is well above normal levels (Chart 8).

nikko am

Chart 8 Bank yields vs All Industrials (ex-banks)



Source: Macquarie

A disciplined approach to Resources

The reporting season validated what long term market observers witness every resource cycle – capex and operating expenses cannot stay low forever, as reinvestment is required to sustain the longevity of the assets and production levels. All three major iron ore producers in Western Australia are in the process of spending significant capital for replacement mines. Over the medium to long term we expect iron ore prices to move lower due to the combination of increased low-cost iron ore, and decreased steel consumption out of China. The move will be driven by the government's desire to transition away from a heavy fixed asset investment to a more balanced economy and a conversion away from iron ore feed blast furnaces to environmentally-friendly scrap feed electric arc furnaces. In the short term, changes in China's stimulatory policy in isolation and/or in response to the ongoing trade dispute with the USA has the potential to impact prices.

Strong cash flows, balance sheets and likely ongoing capital management are supportive for the major miners. Memories of the inappropriate and costly acquisitions during the mining boom still bare scars in the memories of both shareholders and management. Capital discipline is therefore expected to be maintained.

The fragility within the OPEC nations, strong global oil demand and the operational issues stymieing the USA onshore oil producers to grow production has kept oil prices high. The surprise increase in demand for gas in China that became evident in 2017, has changed the dynamics of the global LNG industry. This is positive for the Australian companies developing new LNG projects and/or which have excess un-contracted production that can be sold into the buoyant spot market. Nikko AM remains overweight energy names, given the value we still see.

It's accounting, stoopid!

Upcoming changes to accounting standards that apply from January 2018 and January 2019 have been called out by a number of companies. In virtually all cases they adversely impact the bottom line in some way. It is, however, worth noting that it is unlikely that any of the changes materially impact cash flows or valuations.

The standards include AASB 9 regarding hedge accounting; AASB 15 addresses the need to recognise revenue when control of the goods or services transfers to the customer, and AASB 16 revolves around recognising leases on the balance sheet, but doesn't take effect until January 2019. Lease recognition is unlikely to make a material impact given banks and debt issuers already include leases when calculating debt serviceability, despite them not currently being on the balance sheet.

Origin Energy was the company hit hardest in this reporting season from accounting changes, as they had previously hidden hedge premium costs below the line when calculating the underlying EBITDA. This was a severe hit to both the share price and management credibility, both past and present, as hedge cash costs should always be above the line when calculating underlying earnings.

What changed as a result of reporting season?

Reporting season was largely a non-event from the perspective of the actual underlying earnings, with few actual material surprises in either the results or outlook. The unexpected was from the market reactions, which at times were just plain inexplicable. Expensive, high PE stocks re-rated further on modest outcomes, taking the divergence between the top and bottom PE quintile to levels not seen since the tech bubble of 1999/2000. The top quartile PE stocks now trade on 30x earnings on average versus the 20-year average of 19.7x.

Nikko AM values companies in Australia based on their sustainable earnings capacity. That is, we determine the intrinsic value by capitalising the sustainable or mid-cycle earnings of every stock under coverage. Using these valuations in conjunction with our forecast dividends and franking credits for each stock, we can then compute an expected return for each company under coverage. This provides us with strong signals as to where the best opportunities are in the market.

It is apparent that some of the price moves preceding and during reporting season are not supported by fundamentals. Historically, such periods of irrationality have not been sustained and stock prices have ultimately reverted to valuations supported by fundamentals. While our recent relative performance is hampered by the current market conditions, we are confident that our proven and disciplined process, which enables us to take advantage of the market mis-pricing, will deliver excess returns to our investors in the long term.

Important Information

This document is prepared by Nikko Asset Management Co., Ltd. and/or its affiliates (**Nikko AM**) and is for distribution only under such circumstances as may be permitted by applicable laws. This document does not constitute investment advice or a personal recommendation and it does not consider in any way the suitability or appropriateness of the subject matter for the individual circumstances of any recipient.

This document is for information purposes only and is not intended to be an offer, or a solicitation of an offer, to buy or sell any investments or participate in any trading strategy. Moreover, the information in this material will not affect Nikko AM's investment strategy in any way. The information and opinions in this document have been derived from or reached from sources believed in good faith to be reliable but have not been independently verified. Nikko AM makes no guarantee, representation or warranty, express or implied, and accepts no responsibility or liability for the accuracy or completeness of this document. No reliance should be placed on any assumptions, forecasts, projections, estimates or prospects contained within this document. This document should not be regarded by recipients as a substitute for the exercise of their own judgment. Opinions stated in this document may change without notice.

In any investment, past performance is neither an indication nor guarantee of future performance and a loss of capital may occur. Estimates of future performance are based on assumptions that may not be realised. Investors should be able to withstand the loss of any principal investment. The mention of individual stocks, sectors, regions or countries within this document does not imply a recommendation to buy or sell.

Nikko AM accepts no liability whatsoever for any loss or damage of any kind arising out of the use of all or any part of this document, provided that nothing herein excludes or restricts any liability of Nikko AM under applicable regulatory rules or requirements.

All information contained in this document is solely for the attention and use of the intended recipients. Any use beyond that intended by Nikko AM is strictly prohibited.

Japan: The information contained in this document pertaining specifically to the investment products is not directed at persons in Japan nor is it intended for distribution to persons in Japan. Registration Number: Director of the Kanto Local Finance Bureau (Financial Instruments firms) No. 368 Member Associations: The Investment Trusts Association, Japan/Japan Investment Advisers Association/Japan Securities Dealers Association.

United Kingdom and rest of Europe: This document constitutes a financial promotion for the purposes of the Financial Services and Markets Act 2000 (as amended) (FSMA) and the rules of the Financial Conduct Authority (the FCA) in the United Kingdom (the FCA Rules).

This document is communicated by Nikko Asset Management Europe Ltd, which is authorised and regulated in the United Kingdom by the FCA (122084). It is directed only at (a) investment professionals falling within article 19 of the Financial Services and Markets Act 2000 (Financial Promotions) Order 2005, (as amended) (the Order) (b) certain high net worth entities within the meaning of article 49 of the Order and (c) persons to whom this document may otherwise lawfully be communicated (all such persons being referred to as relevant persons) and is only available to such persons and any investment activity to which it relates will only be engaged in with such persons.

United States: This document is for information purposes only and is not intended to be an offer, or a solicitation of an offer, to buy or sell any investments. This document should not be regarded as investment advice. This document may not be duplicated, quoted, discussed or otherwise shared without prior consent. Any offering or distribution of a Fund in the United States may only be conducted via a licensed and registered broker-dealer or a duly qualified entity. Nikko Asset Management Americas, Inc. is a United States Registered Investment Adviser.

Singapore: This document is for information only with no consideration given to the specific investment objective, financial situation and particular needs of any specific person. You should seek advice from a financial adviser before making any investment. In the event that you

choose not to do so, you should consider whether the investment selected is suitable for you. Nikko Asset Management Asia Limited is a regulated entity in Singapore.

Hong Kong: This document is for information only with no consideration given to the specific investment objective, financial situation and particular needs of any specific person. You should seek advice from a financial adviser before making any investment. In the event that you choose not to do so, you should consider whether the investment selected is suitable for you. The contents of this document have not been reviewed by the Securities and Futures Commission or any regulatory authority in Hong Kong. Nikko Asset Management Hong Kong Limited is a licensed corporation in Hong Kong.

Australia: Nikko AM Limited ABN 99 003 376 252 (**Nikko AM Australia**) is responsible for the distribution of this information in Australia. **Nikko AM Australia** holds Australian Financial Services Licence No. 237563 and is part of the Nikko AM Group. This material and any offer to provide financial services are for information purposes only. This material does not take into account the objectives, financial situation or needs of any individual and is not intended to constitute personal advice, nor can it be relied upon as such. This material is intended for, and can only be provided and made available to, persons who are regarded as Wholesale Clients for the purposes of section 761G of the Corporations Act 2001 (Cth) and must not be made available or passed on to persons who are regarded as Retail Clients for the purposes of this Act. If you are in any doubt about any of the contents, you should obtain independent professional advice.

New Zealand: Nikko Asset Management New Zealand Limited (Company No. 606057, FSP22562) is the licensed Investment Manager of Nikko AM NZ Investment Scheme and the Nikko AM NZ Wholesale Investment Scheme.

This material is for the use of researchers, financial advisers and wholesale investors (in accordance with Schedule 1, Clause 3 of the Financial Markets Conduct Act 2013 in New Zealand). This material has been prepared without taking into account a potential investor's objectives, financial situation or needs and is not intended to constitute personal financial advice, and must not be relied on as such. Recipients of this material, who are not wholesale investors, or the named client, or their duly appointed agent, should consult an Authorised Financial Adviser and the relevant Product Disclosure Statement or Fund Fact Sheet (available on our websitewww.nikkoam.co.nz).

Kingdom of Bahrain: The document has not been approved by the Central Bank of Bahrain which takes no responsibility for its contents. No offer to the public to purchase the Strategy will be made in the Kingdom of Bahrain and this document is intended to be read by the addressee only and must not be passed to, issued to, or shown to the public generally.

Kuwait: This document is not for general circulation to the public in Kuwait. The Strategy has not been licensed for offering in Kuwait by the Kuwaiti Capital Markets Authority or any other relevant Kuwaiti government agency. The offering of the Strategy in Kuwait on the basis a private placement or public offering is, therefore, restricted in accordance with Decree Law No. 7 of 2010 and the bylaws thereto (as amended). No private or public offering of the Strategy is being made in Kuwait, and no agreement relating to the sale of the Strategy will be concluded in Kuwait. No marketing or solicitation or inducement activities are being used to offer or market the Strategy in Kuwait.

Kingdom of Saudi Arabia: This document is communicated by Nikko Asset Management Europe Ltd (Nikko AME), which is authorised and regulated by the Financial Services and Markets Act 2000 (as amended) (FSMA) and the rules of the Financial Conduct Authority (the FCA) in the United Kingdom (the FCA Rules). This document should not be reproduced, redistributed, or sent directly or indirectly to any other party or published in full or in part for any purpose whatsoever without a prior written permission from Nikko AME.

This document does not constitute investment advice or a personal recommendation and does not consider in any way the suitability or appropriateness of the subject matter for the individual circumstances of any recipient. In providing a person with this document, Nikko AME is not treating that person as a client for the purposes of the FCA Rules other than those relating to financial promotion and that person will not therefore benefit from any protections that would be available to such clients.

Nikko AME and its associates and/or its or their officers, directors or employees may have or have had positions or material interests, may at any time make purchases and/or sales as principal or agent, may provide or have provided corporate finance services to issuers or may provide or have provided significant advice or investment services in any investments referred to in this document or in related investments. Relevant confidential information, if any, known within any company in the Nikko AM group or Sumitomo Mitsui Trust Bank group and not available to Nikko AME because of regulations or internal procedure is not reflected in this document. The investments mentioned in this document may not be eligible for sale in some states or countries, and they may not be suitable for all types of investors.

Oman: The information contained in this document nether constitutes a public offer of securities in the Sultanate of Oman as contemplated by the Commercial companies law of Oman (Royal decree 4/74) or the Capital Markets Law of Oman (Royal Decree80/98, nor does it constitute an offer to sell, or the solicitation of any offer to buy non-Omani securities in the Sultanate of Oman as contemplated by Article 139 of the Executive Regulations to the Capital Market law (issued by Decision No. 1/2009). This document is not intended to lead to the conclusion of any contract of whatsoever nature within the territory of the Sultanate of Oman.

Qatar (excluding QFC): The Strategies are only being offered to a limited number of investors who are willing and able to conduct an independent investigation of the risks involved in an investment in such Strategies. The document does not constitute an offer to the public and should not be reproduced, redistributed, or sent directly or indirectly to any other party or published in full or in part for any purpose whatsoever without a prior written permission from Nikko Asset Management Europe Ltd (Nikko AME). No transaction will be concluded in your jurisdiction and any inquiries regarding the Strategies should be made to Nikko AME.

United Arab Emirates (excluding DIFC): This document and the information contained herein, do not constitute, and is not intended to constitute, a public offer of securities in the United Arab Emirates and accordingly should not be construed as such. The Strategy is only being offered to a limited number of investors in the UAE who are (a) willing and able to conduct an independent investigation of the risks involved in an investment in such Strategy, and (b) upon their specific request.

The Strategy has not been approved by or licensed or registered with the UAE Central Bank, the Securities and Commodities Authority or any other relevant licensing authorities or governmental agencies in the UAE. This document is for the use of the named addressee only and should not be given or shown to any other person (other than employees, agents or consultants in connection with the addressee's consideration thereof).

No transaction will be concluded in the UAE and any inquiries regarding the Strategy should be made to Nikko Asset Management Europe Ltd.