

FACTSHEET 31 MAY 2023

NIKKO AM GLOBAL EQUITY UNHEDGED STRATEGY

Assets are held in the Nikko AM NZ Wholesale Global Equity Fund. The Nikko AM Global Equity Multi-Manager Fund (retail) invest in units in The wholesale fund, which the commentary refers to.

Market Overview

 Equity markets continued to grind higher in May, led once again by the sectors that drove gains seen in Q1. Market leadership has continued to narrow, with the technology sector powering ahead as excitement built around Artificial Intelligence and its potential applications. Mega cap stocks once again significantly outperformed small and midsize peers during the month as a result.

Fund Highlights

- Royal London was once again the top contributor with a return of 3.87%, followed by WCM with 3.33% and NAME with a disappointing 0.01%.
- The top five contributors to the fund's outperformance in May were driven by the Al theme Amazon, Microsoft, Datadog and Taiwan Semiconductor (TSMC).
- Key detractors from performance were a mix of overweight positions to cyclical and defensive names that struggled, e.g., Steel Dynamics and HCA Healthcare, and underweight positions to names that outperformed, e.g., Tesla, Apple and NVIDIA.

Performance

	One	Three	One	Three	Five	Ten
	month	months	year	years (p.a)	years (p.a)	years (p.a)
Wholesale ¹	2.71%	6.95%	13.38%	13.80%	13.34%	13.44%
Benchmark ²	1.95%	6.93%	9.53%	11.27%	10.19%	11.11%
Retail ³	2.23%	5.82%	11.17%	12.98%	11.90%	12.07%
1.0.	11 6 1	1 1 2				

- 1. Returns are before tax and before the deduction of fees. Based on actual calendar periods.
- 2. Benchmark: MSCI All Countries World Index (net dividends reinvested), in NZD terms. No tax or fees.
- 3. Returns are before tax and after the deduction of fees and expenses and including tax credits (if any). Based on change in unit price.

Investment Manager

The multi-manager global equity strategy is managed by Yarra Capital Management's (YCM) multi-strategy team based in Sydney and Melbourne. This team provides advice and input to the Nikko AM NZ Investment Committee which is responsible for the ongoing selection, monitoring and review of the underlying investment managers. The Nikko AM NZ Investment Committee comprises senior members from the business and is chaired by the Managing Director, George Carter.

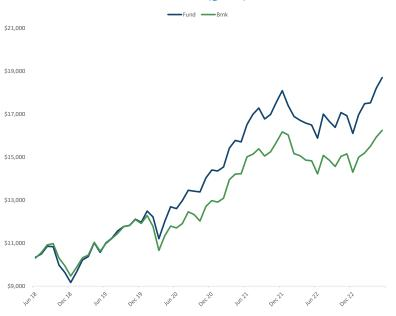
Overview

This fund aims to provide investors with long term growth from an actively managed investment portfolio selected from global equity markets. Currency exposures created as a consequence of global equity investment are unhedged.

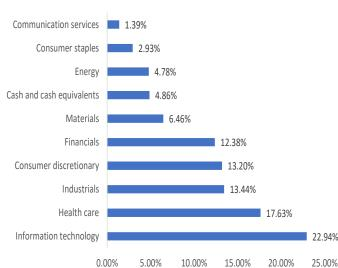
Objective

The fund aims to outperform the benchmark return by 3% per annum before fees, expenses and taxes over a rolling three-year period.

Five Year Cumulative Performance (gross), \$10,000 invested 1,2



Asset Allocation





Top 10 Holdings	% of Fund	Country	
Microsoft Corp	6.91	United States	
Amazon Com Inc	3.69	United States	
Unitedhealth Group Inc	3.36	United States	
Visa Inc	2.77	United States	
Constellation Software Com	2.39	Canada	
Progressive Corp	2.14	United States	
Lilly (Eli) & Co Usd	2.09	United States	
Old Dominion Freight Line Inc	2.00	United States	
Hca Healthcare Inc	1.98	United States	
Steel Dynamics Inc	1.76	United States	

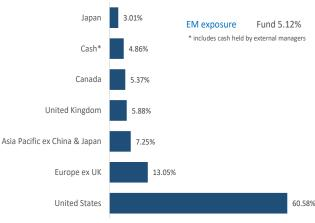
Manager	Allocation	Active Return
NAM Europe & NZD Cash	23.11%	-2.31%
Royal London	47.80%	1.92%
WCM	25.98%	1.38%
Cash & Derivatives	3.11%	n/a

What helped		What Hurt			
Amazon.com	O/W	Steel Dynamics Inc.	O/W		
Microsoft Corporation	O/W	Tesla Inc.	U/W		
Datadog Inc.	O/W	Apple Inc.	U/W		
OW: overweight; UW: underweight; NH: no holding – month end position					

Market Commentary

Equity markets continued to grind higher in May. Market leadership has continued to narrow, with the technology sector powering ahead as excitement built around Artificial Intelligence and its potential applications. Almost 250 out of the 343 stocks within the MSCI ACWI Information Technology Index outperformed the broader ACWI benchmark. Many of these companies will have no discernible benefit from any boom in investment spending on the infrastructure needed for AI to really take off. With global economic growth looking weaker, economic cyclicals underperformed in May (particularly Energy and Materials) and Information Technology and Communication Services returned to the top of the sector performance charts. The power of Big Tech saw the US be one of the month's strongest regions, but top of the pile was Japan. The country is seeing an end to years of disinflation and real wages are increasing. With evidence beginning to emerge of better corporate governance, and a relatively low starting valuation, this continues to attract more investors to the country. Recent data has also confirmed that Europe's largest economy, Germany, is in recession.

Geographical allocation



0.00% 10.00% 20.00% 30.00% 40.00% 50.00% 60.00% 70.00%

Fund Commentary

Royal London was once again the top contributor with a return of 3.87%, followed by WCM with 3.33% and NAME with a disappointing 0.01%. We anticipated a more challenging environment for NAME and reduced their allocation (from 29% to 25%) during the first week of May, in favour of a higher allocation to WCM (from 21% to 25%). In terms of individual winners and losers, four of the top five contributors to the Fund's outperformance in May were driven by the AI theme – Amazon, Microsoft, Datadog and Taiwan Semiconductor (TSMC). NVIDIA's results and forward guidance was the primary catalyst which stoked a boom in all things AI-related. In terms of the month's key detractors from performance, these were a mix of overweight positions to cyclical and defensive names that struggled, e.g., Steel Dynamics and HCA Healthcare, and underweight positions to names that outperformed, e.g., Tesla, Apple and NVIDIA. While the Fund does own Apple and NVIDIA, both are less-than-benchmark weights, which explains why they detracted from returns, despite individual outperformance over the month.

Since the outbreak of COVID-19, global equity markets have seen both bullish and bearish extremes, coupled with style rotation between value vs. growth. The fund has managed to navigate through this challenging period quite well, with its 3-year return of 13.80% p.a. a comfortable 251 bps p.a. ahead of the Benchmark's 3-year return of 11.27% p.a. Royal London's style neutral strategy continues to drive the lion's share of the recent outperformance with a 1-year return of 18.11% (858 bps ahead of the Benchmark return). WCM's Quality Global Growth strategy is also performing ahead of expectations with a 1-year return of 13.91% (438 bps ahead of the Benchmark return). NAME's Future Quality strategy however continues to find the equity markets challenging in early 2023, with their 1-year return of 7.10% placing them 244 bps behind the Benchmark return. Their underperformance is driven by a combination of underexposure to Big Tech and AI, no exposure to a small group of outperforming European luxury stocks, no exposure to "obesity/diabetes" stocks performing strongly and poor stock selection in midcap names across various sectors.

Key Facts

Distributions Generally does not distribute **Hedging** Any foreign currency exposure is unhedged

Exclusion: Any security that conducts activities listed on the Schedule to the Cluster Munitions Prohibition Act 2009. Investment prohibited in tobacco manufacturers.

Estimated annual fund charges (Incl. GST)

Wholesale: negotiated outside of the unit price Retail: 1.42%, refer PDS for more details

Buy / Sell spread 0.07% / 0.07%

Strategy Launch Strategy size October 2008 \$219.3m

Compliance The wholesale fund complied with its investment mandate and trust deed during the month.

Contact Us www.nikkoam.co.nz | nzenquiries@nikkoam.com

This document is issued by Nikko Asset Management New Zealand Limited (Company No. 606057, FSP No. FSP22562), the investment manager of the Nikko AM NZ Investment Scheme, the Nikko AM NZ Wholesale Investment Scheme and the Nikko AM KiwiSaver Scheme. This information is for the use of researchers, financial advisers and wholesale clients. This material has been prepared without taking into account a potential investor's objectives, financial situation or needs and is not intended to constitute personal financial advice, and must not be relied on as such. Recipients of this document, who are not wholesale investors (in accordance with Schedule 1, Clause 3 Financial Markets Conduct Act 2013), or their duly appointed agent, should consult a Financial Advice Provider and the relevant Product Disclosure Statement. Past performance is not a guarantee of future performance. While we believe the information contained in this presentation is correct at the date of presentation, no warranty of accuracy or reliability is given and no responsibility is accepted for errors or omissions including where provided by a third party. For full details on the fund, please refer to our Product Disclosure Statement on nikkoam.co.nz.