

Factsheet 30 November 2021

NIKKO AM GLOBAL SHARES UNHEDGED STRATEGY

Assets are held in the Nikko AM NZ Wholesale Global Shares Fund. The Nikko AM Global Shares Fund (retail) and Nikko AM KiwiSaver Scheme Global Shares Fund invest in units in the wholesale fund, which the commentary refers to.

Market Overview

- In NZD terms, global equity markets pushed higher in November, adding 2.91%. This return was notably better than that delivered in USD terms, with the market actually falling 2.41%.
- Information Technology was by far the strongest performing sector this month – helped by its relatively high exposure to mega-cap stocks and its status as a relative winner if COVID-19 once again starts to impact economic recovery.
- Regionally speaking, the US was the only region to outperform the index this month, helped by its relatively heavy exposure to big cap technology stocks. All other major regional indices underperformed, with the UK and Europe faring worse than Asian markets.

Fund Highlights

- The fund returned 1.88% for the month lagging the benchmark.
- Positive contributors to fund performance over the month were HelloFresh, Sony and Adobe. Main detractors were Palomar, Philips and AdaptHealth.

Performance

	One	Three	One	Three	Five
	month	months	year	years (p.a)	years (p.a)
Wholesale ¹	1.88%	-0.39%	23.61%	21.34%	
Benchmark ²	2.91%	1.98%	23.51%	16.43%	
Retail ³	4.34%	0.77%	22.98%	20.70%	
KiwiSaver ³	4.36%	0.77%	23.31%	21.30%	

- 1. Returns are before tax and before the deduction of fees. Based on actual calendar periods.
- 2. Benchmark: MSCI All Countries World Index (net dividends reinvested), in NZD terms. No tax or fees.
- Returns are before tax and after the deduction of fees and expenses and including tax credits (if any). Based on change in unit price.

Investment Manager

The Global Shares Strategy is managed by Nikko AM's Global Equity team that is based in Edinburgh, Scotland. With over 20 years average experience, team members have dual roles of portfolio manager and analyst responsibility and work together on an equal basis to construct client portfolios. This flat investment structure and investment process has been in place since the team's foundation.

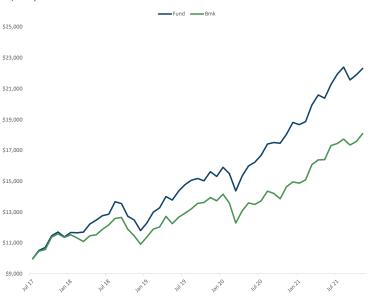
Overview

The fund provides investors with a relatively concentrated actively managed portfolio of global equities to achieve long term capital growth.

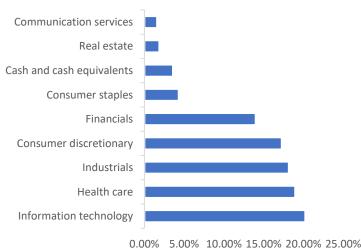
Objective

The fund aims to outperform the benchmark return by 3% per annum before fees, expenses and taxes over a rolling three-year period.

Since Inception Cumulative Performance (gross), \$10,000 invested.^{1,2}



Asset Allocation

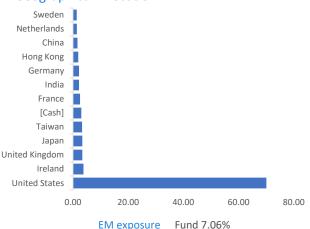




Top 10 Holdings (%)

10p 10 1101dmg5 (70)		
	Fund	Country
Microsoft Corp	7.04%	US
Amazon Com Inc.	3.98%	US
Adobe Inc.	3.76%	US
Accenture Plc.	3.62%	Ireland
Carlisle Cos Inc.	3.53%	US
Sony Corp	3.36%	Japan
Taiwan Semicon Ltd	3.26%	Taiwan
Abbott Labs	3.07%	US
Compass Group	2.71%	UK
Tractor Supply Chain	2.65%	US

Geographical Allocation



Market Commentary

In NZD terms, global equity markets pushed higher in November, adding 2.91%. This return was notably better than that delivered in USD terms, with the market actually falling 2.41%. The appreciation of the USD was driven by a renewed bid for safety as market volatility increased significantly towards month end, following the discovery of a new variant of the coronavirus in South Africa. Information Technology was by far the strongest performing sector this month – helped by its relatively high exposure to mega-cap stocks and its status as a relative winner if COVID-19 once again starts to impact economic recovery. The sector also typically enjoys reasonably good pricing power, protecting profit margins and earnings against inflation. Performance was more mixed among other cyclical sectors. Consumer Discretionary outperformed though the arrival of the Omicron variant triggered a meaningful reversal of fortunes for both the Energy and Financials sectors. Both have been fairly consistent outperformers in recent months but underperformed in November as fresh doubt was cast over the rate of economic growth going into 2022. Industrials and Basic Materials also underperformed over the period. Regionally speaking, the US was the only region to outperform the index this month - helped by its relatively heavy exposure to big cap technology stocks. All other major regional indices underperformed, with the UK and Europe faring worse than Asian markets.

Fund Commentary

The fund returned 1.88% for the month. Positive contributors were HelloFresh, Sony and Adobe. HelloFresh enjoyed a strong month after boosting their guidance for revenue growth at the start of November. Sony outperformed after posting strong results right at the end of October, with better-than-expected sales and profits in their Pictures and Electronic Products as well as Solutions businesses. Adobe did well in sympathy with many technology stocks this month. There was little stock specific news that drove the outperformance although it is fair to say that Adobe's business model should prove more defensible than most, if inflationary pressures do prove stickier than expected.

Main detractors in the fund over the month were Palomar, Philips and AdaptHealth. Shares in Palomar were under pressure this month despite starting the month with good financial results, where strong new premium growth was well received by investors. There was no stock specific news behind the sell-off. Philips underperformed after the FDA issued a release setting out the agency's preliminary findings after inspecting the facility where Philips manufactured the sleep apnea devices currently being recalled by the company. New holding AdaptHealth underperformed for the month – not helped by the Philips newsflow noted above (as sleep apnea is 40% of Adapt's revenues). This is despite the fact that Adapt have confirmed the (relatively small amount of) revenue that they expect to lose as a result of the Philips recall and are actually more exposed to ResMed. There was also some concern that demand for Adapt's home medical equipment would be damaged by a potential spike in COVID-19 cases that may result from the discovery of the new Omicron variant.

Key Fund Facts

Distributions

Generally does not distribute.

Exclusions

Securities that conduct activities listed on the Schedule to Cluster Munitions Prohibition Act 2009. Tobacco manufacturers.

Restrictions

Prohibition Act 2009. Tobacco manufacturers.

Estimated annual fund charges

Wholesale: negotiated outside of the unit price Retail 1.20%, refer to PDS for more details KiwiSaver 1.15% refer to PDS for more details

Buy / Sell spread:Strategy LaunchStrategy size0.07%/0.07%July 2017\$544.9m

Adult entertainment, tobacco stocks, 'controversial weapons', gambling, fossil fuels, alcohol stocks. For more information, please refer to the Statement of Investment Policy and Objectives (SIPO) which can be found on our website https://www.nikkoam.co.nz/invest/retail.

Compliance The wholesale fund complied with its investment mandate and trust deed during the month.

Contact Us www.nikkoam.co.nz | nzenquiries@nikkoam.com

This document is issued by Nikko Asset Management New Zealand Limited (Company No. 606057, FSP No. FSP22562), the investment manager of the Nikko AM NZ Investment Scheme, the Nikko AM NZ Wholesale Investment Scheme and the Nikko AM KiwiSaver Scheme. This information is for the use of researchers, financial advisers and wholesale clients. This material has been prepared without taking into account a potential investor's objectives, financial situation or needs and is not intended to constitute personal financial advice, and must not be relied on as such. Recipients of this document, who are not wholesale investors (in accordance with Schedule 1, Clause 3 Financial Markets Conduct Act 2013), or their duly appointed agent, should consult a Financial Advice Provider and the relevant Product Disclosure Statement. Past performance is not a guarantee of future performance. While we believe the information contained in this presentation is correct at the date of presentation, no warranty of accuracy or reliability is given and no responsibility is accepted for errors or omissions including where provided by a third party. For full details on the fund, please refer to our Product Disclosure Statement on nikkoam.co.nz.