

Factsheet 31 March 2021

# NIKKO AM GLOBAL EQUITY UNHEDGED STRATEGY

Assets are held in the Nikko AM NZ Wholesale Global Equity Fund. The Nikko AM Global Equity Fund (retail) invest in units in the wholesale fund, which the commentary refers to.

#### Market Overview

- Global equity markets continued to rise in the first quarter of 2021, with the MSCI All Countries World Index (ACWI) climbing 7.51% (NZD, unhedged).
- Bond yields rose steadily over the course of the quarter.
- Although healthcare, utilities and consumer staples underperformed over the quarter, there was some evidence of investor interest in stable growth parts of the market in March, as relative valuations have begun to look more interesting in recent months.
- One of the best performing major regions this quarter was the US, helped by rising hopes of a fiscal stimulus package being passed by Congress. The UK also outperformed, driven by the country's relatively well advanced COVID-19 vaccination programs and hopes for economic reopening.

### **Fund Highlights**

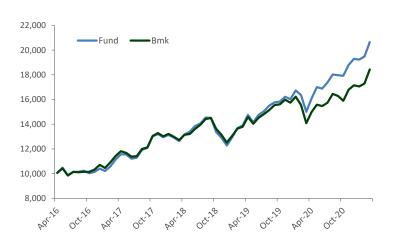
- The fund returned 7.09% over the first quarter a strong result in absolute terms, but 42bps lower relative to the benchmark return. That is quite a normal result after five straight quarters of outperforming the benchmark by an average of 209 bps per quarter.
- Holdings in the Materials and Healthcare sectors added value, while a significant underweight to the outperforming energy sector, which makes up 3.3% of the benchmark, was a significant detractor from performance (circa -30 bps).

# Performance

	One	Three	One	Three	Five	Ten
	month	months	year	years (p.a)	years (p.a)	years (p.a)
Wholesale <sup>1</sup>	6.05%	7.09%	37.65%	17.78%	15.61%	
Benchmark <sup>2</sup>	6.59%	7.51%	30.87%	13.18%	13.02%	
Retail <sup>3</sup>	6.70%	6.98%	37.00%	16.86%	14.29%	

- 1. Returns are before tax and before the deduction of fees. Based on actual calendar periods.
- 2. Benchmark: MSCI All Countries World Index (net dividends reinvested), in NZD terms. No tax or fees.
- Returns are before tax and after the deduction of fees and expenses and including tax credits (if any). Based on change in unit price.

# Five Year Cumulative Performance (gross), \$10,000 invested<sup>1,2</sup>



# **Investment Manager**

The multi-manager global equity strategy is managed by Nikko AM's multi-strategy team based across Sydney and Singapore. This team provides advice and input to the Nikko AM NZ Investment Committee which is responsible for the ongoing selection, monitoring and review of the underlying investment managers. The Nikko AM NZ Investment Committee comprises senior members from the business and is chaired by the Managing Director, George Carter.

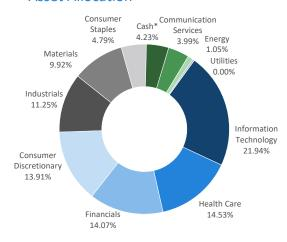
#### Overview

This fund aims to provide investors with long term growth from an actively managed investment portfolio selected from global equity markets. Currency exposures created as a consequence of global equity investment are unhedged.

#### Objective

The fund aims to outperform the benchmark return by 3% per annum before fees, expenses and taxes over a rolling three year period.

#### **Asset Allocation**





Top 10 Holdings	Fund	MSCI	Country
Microsoft Corporation	3.85%	2.74%	US
Amazon.Com, Inc.	3.14%	2.13%	US
Taiwan Semiconductor	2.49%	0.82%	Taiwan
Visa, Inc.	2.45%	0.58%	US
Steel Dynamics Inc.	2.42%	0.02%	US
Reliance Steel & Aluminium Co.	2.19%	0.00%	US
Progressive Corporation	2.19%	0.09%	US
Anglo American Plc	2.08%	0.08%	South Africa
Tencent Holdings Ltd	1.85%	0.73%	China
Old Dominion Freight Line Inc.	1.84%	0.04%	US

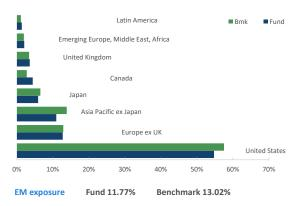
Manager	Allocation	Active Return	
NAM Europe	29.68%	-1.89%	
Royal London	41.31%	4.83%	
WCM	26.66%	-6.71%	
Cash & Derivatives	2.34%	N/A	

What helped		What Hurt			
Steel Dynamics	OW	Palomar Holdings	OW		
Reliance Steel & Aluminium	OW	Mercadolibre Inc	OW		
Apple Inc	UW	Verisk Analytics	OW		
OW: overweight; UW: underweight; NH: no holding – month end position					

#### **Market Commentary**

Global equity markets continued to rise in the first quarter of 2021, with the MSCI All Countries World Index (ACWI) climbing 7.51% (NZD, unhedged). The main driver was the view that only equities will offer attractive returns against a backdrop of rising inflation expectations. Bond yields rose steadily over the course of the quarter. The picture within defensive sectors was less black and white towards quarter end. Although healthcare, utilities and consumer staples underperformed over the quarter, there was some evidence of investor interest in stable growth parts of the market in March, as relative valuations have begun to look more interesting in recent months. Consumer staples outperformed consumer discretionary for the first time in a year. Real estate and utilities also outperformed in March. The information technology sector lagged the market as investors weighed the sector's valuation relative to its growth in

# **Geographical Allocation**



comparison to other sectors. Looking below the sector level, there was continued evidence of a bid for relative cyclicality, with semiconductor stocks outperforming software and services – helped by Intel's announcement of a major capital expenditure program, attempting to close their technology gap with Taiwan Semiconductor. One of the best performing major regions this quarter was the US, helped by rising hopes of a fiscal stimulus package being passed by Congress. The UK also outperformed, driven by the country's relatively well advanced COVID-19 vaccination programs and hopes for economic reopening. Most other major regions marginally underperformed with Emerging Markets in Asia suffering after strong recent performance – likely undermined by the appreciation of the US dollar noted above. Europe ex UK also underperformed, although it did improve slightly in March. Although domestic economic growth will likely be depressed for a (hopefully) short time by ongoing lockdown measures introduced to control the spread of COVID-19, the region is a significant beneficiary of rising expectations for global economic growth.

# **Fund Commentary**

The fund returned 7.09% over the first quarter – a strong result in absolute terms, but 42bps lower relative to the benchmark return. That is quite a normal result after five straight quarters of outperforming the benchmark by an average of 209 bps per quarter. The first quarter's result was largely driven by the underperformance of WCM (-671 bps) whose growth-oriented strategy faced headwinds from the style rotation into cyclicals / value and out of longer duration, quality / growth, over the last few months. On the flipside, Royal London (483 bps) had an extremely impressive quarter, benefitting from their stock selection in steel and mining companies (and corresponding overweight to the materials sector). At the fund level, the quarter's relative performance of -42 bps was largely driven by stock selection in six of the 11 GICS sectors, while sector allocation was also a drag on performance. Regarding stock selection, portfolio holdings in the financials sector performed the worst. Holdings in the materials and healthcare sectors however added significant value. From an allocation point of view, a significant underweight to the outperforming energy sector (which makes up 3.3% of the benchmark) was a significant detractor from performance (circa -30 bps). One of the major exclusions in the Fund, tobacco, had a solid quarter with a return of 11.5%. Nil exposure to tobacco companies detracted about 3 bps from performance.

#### **Key Facts**

Distributions

Generally does not distribute

Hedging

Any foreign currency exposure is unhedged.

Exclusions

Estimated annual fund charges (Incl. GST)

Wholesale: negotiated outside of the unit price Retail: 1.37%, refer PDS for more details

Buy / Sell spread:Strategy LaunchStrategy size0.07% / 0.07%October 2008\$263m

Any security that conduct activities listed on the Schedule to the Cluster Munitions Prohibition Act 2009 and tobacco manufacturers.

Compliance The wholesale fund complied with its investment mandate and trust deed during the month.

### Contact Us www.nikkoam.co.nz | nzenquiries@nikkoam.com

This document is issued by Nikko Asset Management New Zealand Limited (Company No. 606057, FSP No. FSP22562), the investment manager of the Nikko AM NZ Investment Scheme, the Nikko AM NZ Vholesale Investment Scheme and the Nikko AM KwiSaver Scheme. This information is for the use of researchers, financial advisers and wholesale clients. This material has been prepared without taking into account a potential investor's objectives, financial situation or needs and is not intended to constitute personal financial advice, and must not be relief on as such. Recipients of this document, who are not wholesale investors (in accordance with Schedule 1, Clause 3 Financial Markets Conduct Act 2013), or heir duly appointed agent, should consult an Authorised Financial Adviser and the relevant Product Disclosure Statement. Past performance is not a guarantee of future performance. While we believe the information contained in this presentation is correct at the date of presentation, no warranty of accuracy or reliability is given and no responsibility is accepted for errors or omissions including where provided by a third party. For full details on the fund, please refer to our Product Disclosure Statement on nikkoam.com.