



FROM THE FIXED INCOME DESK Monthly Outlook

Summary

- US Treasury (UST) yields rose in the first half of the month buoyed by hawkish comments from the Federal Reserve (Fed), a solid US jobs report and possible scale back of quantitative easing (QE) by the European Central Bank (ECB). While the Fed raised short-term interest rates, as expected, the absence of a more hawkish tone from the central bank triggered a drop in UST yields. As a result, the 10-year point on the UST yield curve ended at 2.39%, largely unchanged compared to end-February levels.
- Chinese officials lowered 2017 GDP growth forecasts to 'around 6.5%', down from last year's range of 6.5-7.0%. Local revenue bond issuance is also expected to be increased and the country's value-added tax regime to be simplified. Meanwhile, the central bank lifted short-term interest rates.
- In India, Prime Minister Modi's Bharatiya Janata Party secured a landslide victory in the country's biggest state assembly. This win gives Modi an edge over opposition ahead of the national election in 2019, where he is expected to seek a second term.
- Asian credits made slight gains in March as credit spreads tightened on the back of strong flows into Emerging Markets. Asian high-grade returned 0.19% and Asian highyield corporates returned 0.39%.
- Korea is slated to hold special elections on 9 May to replace impeached leader Park Geun-hye's. Moon Jae-in, from the Democratic Party of Korea, is currently seen as the frontrunner in the upcoming elections.
- The primary market continued to be busy in March. The total issuance amounted to about USD 35.9bn in the month – 31 issues worth USD 20.5bn from high-grade and 33 issues

worth USD 15.4bn from high-yield. Notably, Chinese issuers dominated the supply pipeline.

- We foresee high yielders like Indian and Indonesian bonds outperforming as the Fed appears inclined towards adopting a gradual tightening path. Meanwhile, we remain cautious on Philippine bonds. On the currency front, IDR and INR will are expected to outperform on the back of high carry levels, strong foreign direct investment, and more resilient foreign exchange reserves. Conversely, we are cautious on the PHP.
- Volatility is likely to remain, fuelled by uncertainty surrounding President Trump's policies, elections in Europe, and the potential withdrawal from QE by the ECB and Bank of England. That said, a gradual tightening path taken by the Fed should be supportive of risk assets. We can expect improving macro and micro conditions in Asia as well as range-bound UST yields, USD and crude oil prices to support the Asian credit space. However, we note that spread valuations have become increasingly tight on a historical basis.

Asian Rates and FX

Market Review

• UST yields ended largely unchanged in March

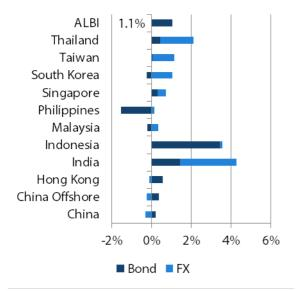
Hawkish comments from the Federal Reserve (Fed) officials, a solid US jobs report and indication from European Central Bank (ECB) President Mario Draghi that they are set to pare back extensive accommodation seen in previous years, led US Treasury (UST) yields on an upward path in the first half of the month. On 15 March, the Fed raised short-term interest rates by 25 basis point (bps). The notable absence of a more hawkish tone from the Fed triggered a broad-based weakening of the US Dollar. Yields dropped in the latter half of the month, as

nikko am

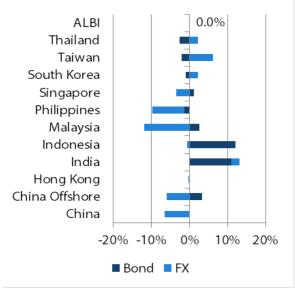
investors re-assessed their optimism about President Trump's economic plans, after Republicans scrapped a vote on legislation to repeal and replace Obamacare. Overall, the 10year point on the UST yield curve ended at 2.39%, largely unchanged compared to end-February levels.

Markit iBoxx Asian Local Bond Index (ALBI)

For the month ending 31 March 2017



For the year ending 31 March 2017



Note: Bond returns are in local currencies while FX and ALBI returns are in USD. Past performance is not necessarily indicative of future performance. Source: Markit iBoxx Asian Local Currency Bond Indices, Bloomberg, 31 March 2017

• China sets a lower growth target for 2017

China's National People's Congress convened for its annual session on 5 March. The government announced a targeted GDP growth at 'around 6.5%', down from last year's range of 6.5-7.0%. To support this, the fiscal deficit target is set at 3% of GDP, unchanged from last year. Notably, local revenue bond issuance

is expected to be increased by RMB 400bn to RMB 800bn this year and the value-added tax regime to be simplified. Meanwhile, the People's Bank of China (PBoC) lifted short-term interest rates, citing the Fed rate hike and the need to cool domestic asset inflation. Reverse repurchase rates for 7, 14 and 28-days went up by another 10bps each, following similar increases in February. 6-month and 1-year MLF rates were also raised by 10bps each. Increases in MLF rates were last done in January. The central bank also re-iterated its commitment to a neutral and stable monetary policy stance, with Governor Zhou stating that domestic interest rate is not the tool to use against currency depreciation.

Bharatiya Janata Party (BJP) wins big victory in Indian state election

Indian Prime Minister Narendra Modi's BJP party secured 312 of the 403 assembly seats in the Uttar Pradesh (India's largest state) state legislature. This was a big victory for the prime minister, and an overwhelming endorsement of his November 2016's demonetisation programme. The landslide win positions Mr. Modi to secure another five-year term in the general elections due to be held by 2019.

Market Outlook

• Maintain preference for Indonesian bonds; cautious on Philippine bonds

The Fed's inclination to stay on a gradual tightening path should be supportive of risk assets while capping the pace of increase in UST yields. Positive flows into Emerging Market (EM) bonds are likely to persist, as UST yields remain largely rangebound. Against such a backdrop, we foresee high yielders like Indian and Indonesian bonds outperforming. Meanwhile, our cautious view on Philippine bonds remains. Strong growth and rising inflation are likely to result in the underperformance of the space relative to peers. We note that the Philippine central bank governor finishes his term in July, and that the administration's favoured candidate for the post has been vocal about his preference for tightening monetary policy.

Prefer IDR and INR

We maintain that high carry currencies such as Indonesian Rupiah (IDR) and Indian Rupee (INR) will continue to outperform amongst Asian currencies. Both countries have attracted greater foreign direct investment, resulting to marked improvement in their basic balances. Moreover, monetary authorities in both countries have built back their reserves, and are in a better position to manage currency volatility. Meanwhile, we expect the Philippines' narrowing current account surplus to drag on the Philippine Peso (PHP).

Asian Credits

Market Review

• Asian credits registered slight gains in March

Overall Asian credits managed to make slight gains in March as credit spreads, which traded in a relatively narrow range in the month, tightened on the back of strong flows into Emerging Markets (EM). Asian high-grade returned 0.19% and Asian high-yield corporates returned 0.39%.

• Korea to hold presidential elections in May

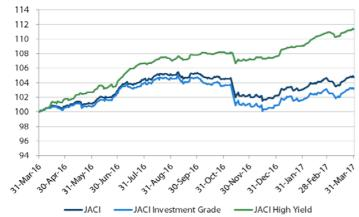
The Constitutional Court of South Korea, in a unanimous decision, upheld the National Assembly's decision to impeach President Park Geun-hye. Elections will take place on 9 May, with Prime Minister Hwang Kyo-ahn - the current acting president - to continue his responsibilities until a new leader is elected. Opinion polls conducted shortly after Park's ouster showed liberal candidate Moon Jae-in of the opposition Democratic United Party leading.

• Primary market activity remained strong

The primary market continued to be busy in March. Total issuance amounted to about USD 35.9bn – 31 issues worth USD 20.5bn from high-grade and 33 issues worth USD 15.4bn from high-yield. Notably, Chinese issuers dominated the supply pipeline, with financial companies such as China Cinda Finance, Export-Import Bank of China and Bank of Communications Financial Leasing among the heavy issuers.

JP Morgan Asia Credit Index (JACI)

Index rebased to 100 from 31 March 2016



Note: Returns in USD. Past performance is not necessarily indicative of future performance. Source: JP Morgan, 31 March 2017

Market Outlook

• Risk sentiment to remain constructive but toned down from the start of the year

Market's expectations of US President Trump's reflationary agenda will probably adjust down, but not be abandoned altogether, as he moves on to the more important tax reform. In Europe, however, uncertainties around the French Presidential and Italian elections could again result in some volatility. The potential withdrawal from quantitative easing (QE) programmes by the ECB and Bank of England, and their impact on government bond yields and global risk appetite, also calls for close monitoring.

nikko am

• Demand for Asia credit to be supported by positive technicals; valuations suggest caution

Across Asia, slightly improved corporate earnings and stable macro fundamentals should provide support to the credit space. Additionally, the combination of range-bound UST yields, USD and crude oil prices is likely to be conducive for positive flows into EM hard currency bonds and Asian credit overall. At the same time, however, spread valuations have become increasingly tight on a historical basis, and this calls for caution.

nikko am

Important Information

This document is prepared by Nikko Asset Management Co., Ltd. and/or its affiliates (**Nikko AM**) and is for distribution only under such circumstances as may be permitted by applicable laws. This document does not constitute investment advice or a personal recommendation and it does not consider in any way the suitability or appropriateness of the subject matter for the individual circumstances of any recipient.

This document is for information purposes only and is not intended to be an offer, or a solicitation of an offer, to buy or sell any investments or participate in any trading strategy. Moreover, the information in this material will not affect Nikko AM's investment strategy in any way. The information and opinions in this document have been derived from or reached from sources believed in good faith to be reliable but have not been independently verified. Nikko AM makes no guarantee, representation or warranty, express or implied, and accepts no responsibility or liability for the accuracy or completeness of this document. No reliance should be placed on any assumptions, forecasts, projections, estimates or prospects contained within this document. This document should not be regarded by recipients as a substitute for the exercise of their own judgment. Opinions stated in this document may change without notice.

In any investment, past performance is neither an indication nor guarantee of future performance and a loss of capital may occur. Estimates of future performance are based on assumptions that may not be realised. Investors should be able to withstand the loss of any principal investment. The mention of individual stocks, sectors, regions or countries within this document does not imply a recommendation to buy or sell.

Nikko AM accepts no liability whatsoever for any loss or damage of any kind arising out of the use of all or any part of this document, provided that nothing herein excludes or restricts any liability of Nikko AM under applicable regulatory rules or requirements.

All information contained in this document is solely for the attention and use of the intended recipients. Any use beyond that intended by Nikko AM is strictly prohibited.

Japan: The information contained in this document pertaining specifically to the investment products is not directed at persons in Japan nor is it intended for distribution to persons in Japan. Registration Number: Director of the Kanto Local Finance Bureau (Financial Instruments firms) No. 368 Member Associations: The Investment Trusts Association, Japan/Japan Investment Advisers Association/Japan Securities Dealers Association.

United Kingdom and rest of Europe: This document constitutes a financial promotion for the purposes of the Financial Services and Markets Act 2000 (as amended) (FSMA) and the rules of the Financial Conduct Authority (the FCA) in the United Kingdom (the FCA Rules).

This document is communicated by Nikko Asset Management Europe Ltd, which is authorised and regulated in the United Kingdom by the FCA (122084). It is directed only at (a) investment professionals falling within article 19 of the Financial Services and Markets Act 2000 (Financial Promotions) Order 2005, (as amended) (the Order) (b) certain high net worth entities within the meaning of article 49 of the Order and (c) persons to whom this document may otherwise lawfully be communicated (all such persons being referred to as relevant persons) and is only available to such persons and any investment activity to which it relates will only be engaged in with such persons.

United States: This document is for information purposes only and is not intended to be an offer, or a solicitation of an offer, to buy or sell any investments. This document should not be regarded as investment advice. This document may not be duplicated, quoted, discussed or otherwise shared without prior consent. Any offering or distribution of a Fund in the United States may only be conducted via a licensed and registered broker-dealer or a duly qualified entity. Nikko Asset Management Americas, Inc. is a United States Registered Investment Adviser.

Singapore: This document is for information only with no consideration given to the specific investment objective, financial situation and particular needs of any specific person. You should seek advice from a financial adviser before making any investment. In the event that you choose not to do so, you should consider whether the investment selected is suitable for you. Nikko Asset Management Asia Limited is a regulated entity in Singapore.

Hong Kong: This document is for information only with no consideration given to the specific investment objective, financial situation and particular needs of any specific person. You should seek advice from a financial adviser before making any investment. In the event that you choose not to do so, you should consider whether the investment selected is suitable for you. The contents of this document have not been reviewed by the Securities and Futures Commission or any regulatory authority in Hong Kong. Nikko Asset Management Hong Kong Limited is a licensed corporation in Hong Kong.

Australia: Nikko AM Limited ABN 99 003 376 252 (**Nikko AM Australia**) is responsible for the distribution of this information in Australia. **Nikko AM Australia** holds Australian Financial Services Licence No. 237563 and is part of the Nikko AM Group. This material and any offer to provide financial services are for information purposes only. This material does not take into account the objectives, financial situation or needs of any individual and is not intended to constitute personal advice, nor can it be relied upon as such. This material is intended for, and can only be provided and made available to, persons who are regarded as Wholesale Clients for the purposes of section 761G of the Corporations Act 2001 (Cth) and must not be made available or passed on to persons who are regarded as Retail Clients for the purposes of this Act. If you are in any doubt about any of the contents, you should obtain independent professional advice.

New Zealand: Nikko Asset Management New Zealand Limited (Company No. 606057, FSP22562) is the licensed Investment Manager of Nikko AM NZ Investment Scheme and the Nikko AM NZ Wholesale Investment Scheme.

This material is for the use of researchers, financial advisers and wholesale investors (in accordance with Schedule 1, Clause 3 of the Financial Markets Conduct Act 2013 in New Zealand). This material has been prepared without taking into account a potential investor's objectives, financial situation or needs and is not intended to constitute personal financial advice, and must not be relied on as such. Recipients of this material, who are not wholesale investors, or the named client, or their duly appointed agent, should consult an Authorised Financial Adviser and the relevant Product Disclosure Statement or Fund Fact Sheet (available on our website www.nikkoam.co.nz).

Kingdom of Bahrain: The document has not been approved by the Central Bank of Bahrain which takes no responsibility for its contents. No offer to the public to purchase the Strategy will be made in the Kingdom of Bahrain and this document is intended to be read by the

addressee only and must not be passed to, issued to, or shown to the public generally.

Kuwait: This document is not for general circulation to the public in Kuwait. The Strategy has not been licensed for offering in Kuwait by the Kuwaiti Capital Markets Authority or any other relevant Kuwaiti government agency. The offering of the Strategy in Kuwait on the basis a private placement or public offering is, therefore, restricted in accordance with Decree Law No. 7 of 2010 and the bylaws thereto (as amended). No private or public offering of the Strategy is being made in Kuwait, and no agreement relating to the sale of the Strategy will be concluded in Kuwait. No marketing or solicitation or inducement activities are being used to offer or market the Strategy in Kuwait.

Kingdom of Saudi Arabia: This document is communicated by Nikko Asset Management Europe Ltd (Nikko AME), which is authorised and regulated by the Financial Services and Markets Act 2000 (as amended) (FSMA) and the rules of the Financial Conduct Authority (the FCA) in the United Kingdom (the FCA Rules). This document should not be reproduced, redistributed, or sent directly or indirectly to any other party or published in full or in part for any purpose whatsoever without a prior written permission from Nikko AME.

This document does not constitute investment advice or a personal recommendation and does not consider in any way the suitability or appropriateness of the subject matter for the individual circumstances of any recipient. In providing a person with this document, Nikko AME is not treating that person as a client for the purposes of the FCA Rules other than those relating to financial promotion and that person will not therefore benefit from any protections that would be available to such clients.

Nikko AME and its associates and/or its or their officers, directors or employees may have or have had positions or material interests, may at any time make purchases and/or sales as principal or agent, may provide or have provided corporate finance services to issuers or may provide or have provided significant advice or investment services in any investments referred to in this document or in related investments. Relevant confidential information, if any, known within any company in the Nikko AM group or Sumitomo Mitsui Trust Bank group and not available to Nikko AME because of regulations or internal procedure is not reflected in this document. The investments mentioned in this document may not be eligible for sale in some states or countries, and they may not be suitable for all types of investors.

Oman: The information contained in this document nether constitutes a public offer of securities in the Sultanate of Oman as contemplated by the Commercial companies law of Oman (Royal decree 4/74) or the Capital Markets Law of Oman (Royal Decree80/98, nor does it constitute an offer to sell, or the solicitation of any offer to buy non-Omani securities in the Sultanate of Oman as contemplated by Article 139 of the Executive Regulations to the Capital Market law (issued by Decision No. 1/2009). This document is not intended to lead to the conclusion of any contract of whatsoever nature within the territory of the Sultanate of Oman.

Qatar (excluding QFC): The Strategies are only being offered to a limited number of investors who are willing and able to conduct an independent investigation of the risks involved in an investment in such Strategies. The document does not constitute an offer to the public and should not be reproduced, redistributed, or sent directly or indirectly to any other party or published in full or in part for any purpose whatsoever without a prior written permission from Nikko Asset Management Europe Ltd (Nikko AME). No transaction will be

concluded in your jurisdiction and any inquiries regarding the Strategies should be made to Nikko AME.

United Arab Emirates (excluding DIFC): This document and the information contained herein, do not constitute, and is not intended to constitute, a public offer of securities in the United Arab Emirates and accordingly should not be construed as such. The Strategy is only being offered to a limited number of investors in the UAE who are (a) willing and able to conduct an independent investigation of the risks involved in an investment in such Strategy, and (b) upon their specific request.

The Strategy has not been approved by or licensed or registered with the UAE Central Bank, the Securities and Commodities Authority or any other relevant licensing authorities or governmental agencies in the UAE. This document is for the use of the named addressee only and should not be given or shown to any other person (other than employees, agents or consultants in connection with the addressee's consideration thereof).

No transaction will be concluded in the UAE and any inquiries regarding the Strategy should be made to Nikko Asset Management Europe Ltd.