





FROM THE FIXED INCOME DESK

Monthly Outlook

Summary

- US Treasury (UST) yields traded in a tight range in February.
 Risk assets rallied and UST yields rose in the first half of the
 month, on the back of the prospect of tax cuts and a DoddFrank overhaul in the US. Subsequently, yields were
 pressured lower by concerns about a possible victory by
 Marine Le Pen in France's presidential elections. Overall, the
 2-year and 10-year points on the UST curve ended the
 month about 6 basis points (bps) higher and 6bps lower
 respectively.
- India released its 2017-18 budget, where it committed to lower the fiscal deficit and reduce government debt. The government also cut corporate tax rates for small and medium enterprises, as well as income tax rates for the lowest tax bracket.
- Moody's upgraded Indonesia's debt rating outlook to 'positive' from 'stable', citing improvements in the government's policy effectiveness and the strength of its institutions.
- Asian credits generally rose in February, helped by the rally in risk assets. Despite heavy new supply after the Lunar New Year holidays, Asian high-grade returned 1.34% and Asian high-yield corporates returned 1.55%.
- The Chinese central bank hiked its short-term lending facility rates, suggesting that it is intent on containing rapid credit growth, as well as mitigating further capital outflows.
- Meanwhile, the Indian central bank left policy rates unchanged in February, citing higher inflationary expectations and a projected rebound in growth.

- Activity in the primary market remained robust despite the Lunar New Year holidays. The investment-grade space had a total of 20 new issues amounting to USD 12.9bn, while the high-yield space saw a total of 17 new issues amounting to USD 6.1bn.
- We maintain our preference for Indonesian bonds and the Rupiah. Demand is likely to be supported by attractive carry, as well as the country's improving fundamental outlook. Conversely, we are cautious on Philippine bonds, the Korean Won (KRW) and Singapore Dollar (SGD). Korea and Singapore will be vulnerable to protectionist trade policies by the Trump administration, given the open and exportoriented nature of their economies.
- Volatility is likely to remain, with the US Fed on a tightening path, uncertainty surrounding the policies of the new US administration, and risk events including elections in Europe. With spreads at the tight end of the historical range, we remain cautious even as the demand backdrop for Asian credit appears to be intact.

Asian Rates and FX

Market Review

• UST yields traded in a tight range in February

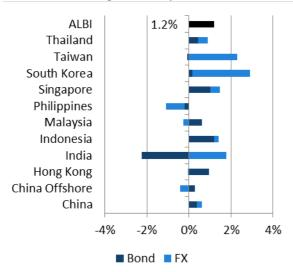
US Treasury (UST) yields traded in a relatively tight range in the month, with politics driving market direction for the most part. President Trump's pledge to release a 'phenomenal' tax reform involving tax cuts, as well as prospects of a Dodd-Frank overhaul, fueled risk assets to rally and UST yields to rise in the first half of the month, with markets opting to look beyond a relatively hawkish congressional testimony by Federal Reserve (Fed) Chairperson Janet Yellen as well as strong job gains and



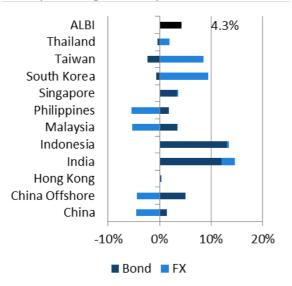
inflation prints in January. Subsequently, concerns about a possible victory by anti-Euro Marine Le Pen in France's presidential elections and worries about a delay in tax and spending policies in the US pressured yields lower. The 2-year and 10-year points on the UST curve ended about 6 basis points (bps) higher and 6bps lower respectively, compared to end-January levels.

Markit iBoxx Asian Local Bond Index (ALBI)

For the month ending 28 February 2017



For the year ending 28 February 2017



Note: Bond returns are in local currencies while FX and ALBI returns are in USD. Past performance is not necessarily indicative of future performance. Source: Markit iBoxx Asian Local Currency Bond Indices, Bloomberg, 28 February 2017

India presented a prudent budget

India's Finance Ministry released the 2017-18 budget, where it committed to lower the fiscal deficit to 3.2% of GDP for the Fiscal Year (FY) 2018, from 3.5% in FY 2017. In addition, the budget proposed to reduce general government debt from the current 68% of GDP to 60% by 2023. Meanwhile, corporate tax

rates were cut by 5% for small and medium enterprises having a turnover of less than INR 500mn. Personal income tax rates for the lowest tax bracket were similarly lowered by 5%. Overall, the budget showed noticeable restraint on the expenditure side. In the same light, tax revenues were budgeted realistically.

Moody's upgraded Indonesia's outlook

Credit rating agency Moody's revised its debt rating outlook for Indonesia to 'positive' from 'stable'. It attributed the improved outlook to "emerging signs of a reduction in structural constraints on Indonesia's rating, including its level of external vulnerability and the strength of its institutions." It likewise commended the government's improving policy effectiveness, and said that it expects GDP growth in Indonesia to remain higher relative to similarly-rated peers.

Market Outlook

Maintain preference for Indonesian bonds; cautious on Philippine bonds

We maintain our preference for Indonesian bonds. Demand for Indonesian bonds is likely to be supported by the attractive carry offered by the space, as well as the improving fundamental outlook of the country. We also see upside risk to bond prices in the event that a credit rating upgrade by Standard & Poor's materialises. Meanwhile, our cautious view on Philippine bonds remains. Strong growth, rising inflation and a narrowing current account surplus are likely to result in the underperformance of Philippine bonds relative to peers.

• Prefer IDR and INR; underweight KRW and SGD

We think high carry currencies such as Indonesian Rupiah (IDR) and Indian Rupee (INR) will continue to outperform amongst Asian currencies. Both Bank Indonesia and the Reserve Bank of India are unlikely to cut rates further given that inflation is expected to rise (albeit gradually). This, together with their stable external balance and improved fiscal outlook, should provide support to the currencies. In contrast, we maintain our cautious view on the Korean Won (KRW) and Singapore dollar (SGD). We believe these countries will be most vulnerable to the risk of heightened protectionism from the US, given the open and export-oriented nature of their economies.

Asian Credits

Market Review

• Another positive month for Asian credits

Overall Asian credits rose in February, helped by the rally in risk assets. Despite heavy new supply after the Lunar New Year holidays, Asian high-grade returned 1.34% and Asian high-yield corporates returned 1.55% as spreads tightened.

PBoC further tightened monetary policy

The Chinese central bank hiked its market-based policy rates in the month, following increases to medium-term lending facility (MLF) rates in January. The overnight short-term lending facility (SLF) rate rose by 35bps, while 7-day and 1-month SLF rates increased by 10bps each. These moves suggest that the PBoC is



intent on containing rapid credit growth, as well as mitigating further capital outflows.

RBI signalled an end to the rate cut cycle

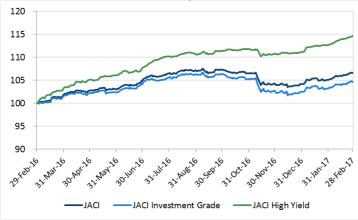
The Indian central bank left policy rates unchanged in February, and modified its stance to neutral from accommodative. The Reserve Bank of India (RBI) cited higher inflationary expectations and a projected rebound in growth as reasons for the change. Against a medium-term target of 4%, the central bank expects headline consumer price inflation to register in the 4.5-5.0% range in second half of fiscal year (ending March) 2018. On the growth front, it sees Gross Value Added (GVA) growth rebounding to 7.4% in fiscal year 2018 from 6.9% in 2017.

Primary activity remained robust

Activity in the primary market remained robust, despite Asia celebrating the Chinese New Year holidays. The investment-grade space had a total of 20 new issues amounting to USD 12.9bn, including USD 1bn from a Hong Kong sovereign sukuk issue. Meanwhile, the high-yield space saw a total of 17 new issues amounting to USD 6.1bn.

JP Morgan Asia Credit Index (JACI)





Note: Returns in USD. Past performance is not necessarily indicative of future performance. Source: JP Morgan, 28 February 2017

Market Outlook

Uncertainty and market volatility expected to pick-up; spreads at tighter end suggest caution

Volatility is likely to remain, with the US Fed on a tightening path, uncertainty surrounding the policies of the new US administration, and risk events including elections in Europe. In addition, with spreads at the tight end of the historical range, we remain cautious even as the demand backdrop for Asian credit appears to be intact with inflows into emerging market hard currency bonds continuing to be positive.



Important Information

This document is prepared by Nikko Asset Management Co., Ltd. and/or its affiliates (**Nikko AM**) and is for distribution only under such circumstances as may be permitted by applicable laws. This document does not constitute investment advice or a personal recommendation and it does not consider in any way the suitability or appropriateness of the subject matter for the individual circumstances of any recipient.

This document is for information purposes only and is not intended to be an offer, or a solicitation of an offer, to buy or sell any investments or participate in any trading strategy. Moreover, the information in this material will not affect Nikko AM's investment strategy in any way. The information and opinions in this document have been derived from or reached from sources believed in good faith to be reliable but have not been independently verified. Nikko AM makes no guarantee, representation or warranty, express or implied, and accepts no responsibility or liability for the accuracy or completeness of this document. No reliance should be placed on any assumptions, forecasts, projections, estimates or prospects contained within this document. This document should not be regarded by recipients as a substitute for the exercise of their own judgment. Opinions stated in this document may change without notice.

In any investment, past performance is neither an indication nor guarantee of future performance and a loss of capital may occur. Estimates of future performance are based on assumptions that may not be realised. Investors should be able to withstand the loss of any principal investment. The mention of individual stocks, sectors, regions or countries within this document does not imply a recommendation to buy or sell.

Nikko AM accepts no liability whatsoever for any loss or damage of any kind arising out of the use of all or any part of this document, provided that nothing herein excludes or restricts any liability of Nikko AM under applicable regulatory rules or requirements.

All information contained in this document is solely for the attention and use of the intended recipients. Any use beyond that intended by Nikko AM is strictly prohibited.

Japan: The information contained in this document pertaining specifically to the investment products is not directed at persons in Japan nor is it intended for distribution to persons in Japan. Registration Number: Director of the Kanto Local Finance Bureau (Financial Instruments firms) No. 368 Member Associations: The Investment Trusts Association, Japan/Japan Investment Advisers Association/Japan Securities Dealers Association.

United Kingdom and rest of Europe: This document constitutes a financial promotion for the purposes of the Financial Services and Markets Act 2000 (as amended) (FSMA) and the rules of the Financial Conduct Authority (the FCA) in the United Kingdom (the FCA Rules).

This document is communicated by Nikko Asset Management Europe Ltd, which is authorised and regulated in the United Kingdom by the FCA (122084). It is directed only at (a) investment professionals falling within article 19 of the Financial Services and Markets Act 2000 (Financial Promotions) Order 2005, (as amended) (the Order) (b) certain high net worth entities within the meaning of article 49 of the Order and (c) persons to whom this document may otherwise lawfully be communicated (all such persons being referred to as relevant persons) and is only available to such persons and any investment activity to which it relates will only be engaged in with such persons.

United States: This document is for information purposes only and is not intended to be an offer, or a solicitation of an offer, to buy or sell any investments. This document should not be regarded as investment advice. This document may not be duplicated, quoted, discussed or otherwise shared without prior consent. Any offering or distribution of a Fund in the United States may only be conducted via a licensed and registered broker-dealer or a duly qualified entity. Nikko Asset Management Americas, Inc. is a United States Registered Investment Adviser.

Singapore: This document is for information only with no consideration given to the specific investment objective, financial situation and particular needs of any specific person. You should seek advice from a financial adviser before making any investment. In the event that you choose not to do so, you should consider whether the investment selected is suitable for you. Nikko Asset Management Asia Limited is a regulated entity in Singapore.

Hong Kong: This document is for information only with no consideration given to the specific investment objective, financial situation and particular needs of any specific person. You should seek advice from a financial adviser before making any investment. In the event that you choose not to do so, you should consider whether the investment selected is suitable for you. The contents of this document have not been reviewed by the Securities and Futures Commission or any regulatory authority in Hong Kong. Nikko Asset Management Hong Kong Limited is a licensed corporation in Hong Kong.

Australia: Nikko AM Limited ABN 99 003 376 252 (Nikko AM Australia) is responsible for the distribution of this information in Australia. Nikko AM Australia holds Australian Financial Services Licence No. 237563 and is part of the Nikko AM Group. This material and any offer to provide financial services are for information purposes only. This material does not take into account the objectives, financial situation or needs of any individual and is not intended to constitute personal advice, nor can it be relied upon as such. This material is intended for, and can only be provided and made available to, persons who are regarded as Wholesale Clients for the purposes of section 761G of the Corporations Act 2001 (Cth) and must not be made available or passed on to persons who are regarded as Retail Clients for the purposes of this Act. If you are in any doubt about any of the contents, you should obtain independent professional advice.

New Zealand: Nikko Asset Management New Zealand Limited (Company No. 606057, FSP22562) is the licensed Investment Manager of Nikko AM NZ Investment Scheme and the Nikko AM NZ Wholesale Investment Scheme.

This material is for the use of researchers, financial advisers and wholesale investors (in accordance with Schedule 1, Clause 3 of the Financial Markets Conduct Act 2013 in New Zealand). This material has been prepared without taking into account a potential investor's objectives, financial situation or needs and is not intended to constitute personal financial advice, and must not be relied on as such. Recipients of this material, who are not wholesale investors, or the named client, or their duly appointed agent, should consult an Authorised Financial Adviser and the relevant Product Disclosure Statement or Fund Fact Sheet (available on our website www.nikkoam.co.nz).

Kingdom of Bahrain: The document has not been approved by the Central Bank of Bahrain which takes no responsibility for its contents. No offer to the public to purchase the Strategy will be made in the Kingdom of Bahrain and this document is intended to be read by the



addressee only and must not be passed to, issued to, or shown to the public generally.

Kuwait: This document is not for general circulation to the public in Kuwait. The Strategy has not been licensed for offering in Kuwait by the Kuwaiti Capital Markets Authority or any other relevant Kuwaiti government agency. The offering of the Strategy in Kuwait on the basis a private placement or public offering is, therefore, restricted in accordance with Decree Law No. 7 of 2010 and the bylaws thereto (as amended). No private or public offering of the Strategy is being made in Kuwait, and no agreement relating to the sale of the Strategy will be concluded in Kuwait. No marketing or solicitation or inducement activities are being used to offer or market the Strategy in Kuwait.

Kingdom of Saudi Arabia: This document is communicated by Nikko Asset Management Europe Ltd (Nikko AME), which is authorised and regulated by the Financial Services and Markets Act 2000 (as amended) (FSMA) and the rules of the Financial Conduct Authority (the FCA) in the United Kingdom (the FCA Rules). This document should not be reproduced, redistributed, or sent directly or indirectly to any other party or published in full or in part for any purpose whatsoever without a prior written permission from Nikko AME.

This document does not constitute investment advice or a personal recommendation and does not consider in any way the suitability or appropriateness of the subject matter for the individual circumstances of any recipient. In providing a person with this document, Nikko AME is not treating that person as a client for the purposes of the FCA Rules other than those relating to financial promotion and that person will not therefore benefit from any protections that would be available to such clients.

Nikko AME and its associates and/or its or their officers, directors or employees may have or have had positions or material interests, may at any time make purchases and/or sales as principal or agent, may provide or have provided corporate finance services to issuers or may provide or have provided significant advice or investment services in any investments referred to in this document or in related investments. Relevant confidential information, if any, known within any company in the Nikko AM group or Sumitomo Mitsui Trust Bank group and not available to Nikko AME because of regulations or internal procedure is not reflected in this document. The investments mentioned in this document may not be eligible for sale in some states or countries, and they may not be suitable for all types of investors.

Oman: The information contained in this document nether constitutes a public offer of securities in the Sultanate of Oman as contemplated by the Commercial companies law of Oman (Royal decree 4/74) or the Capital Markets Law of Oman (Royal Decree80/98, nor does it constitute an offer to sell, or the solicitation of any offer to buy non-Omani securities in the Sultanate of Oman as contemplated by Article 139 of the Executive Regulations to the Capital Market law (issued by Decision No. 1/2009). This document is not intended to lead to the conclusion of any contract of whatsoever nature within the territory of the Sultanate of Oman.

Qatar (excluding QFC): The Strategies are only being offered to a limited number of investors who are willing and able to conduct an independent investigation of the risks involved in an investment in such Strategies. The document does not constitute an offer to the public and should not be reproduced, redistributed, or sent directly or indirectly to any other party or published in full or in part for any purpose whatsoever without a prior written permission from Nikko Asset Management Europe Ltd (Nikko AME). No transaction will be

concluded in your jurisdiction and any inquiries regarding the Strategies should be made to Nikko AME.

United Arab Emirates (excluding DIFC): This document and the information contained herein, do not constitute, and is not intended to constitute, a public offer of securities in the United Arab Emirates and accordingly should not be construed as such. The Strategy is only being offered to a limited number of investors in the UAE who are (a) willing and able to conduct an independent investigation of the risks involved in an investment in such Strategy, and (b) upon their specific request.

The Strategy has not been approved by or licensed or registered with the UAE Central Bank, the Securities and Commodities Authority or any other relevant licensing authorities or governmental agencies in the UAE. This document is for the use of the named addressee only and should not be given or shown to any other person (other than employees, agents or consultants in connection with the addressee's consideration thereof).

No transaction will be concluded in the UAE and any inquiries regarding the Strategy should be made to Nikko Asset Management Europe Ltd.